# **AGRONOMIC SMART SOLUTIONS**





S	echnology and Mod	
Specon	Current Conditions Current Conditions MatchDog Wireless Station WD Wireless Weather Station, LTE-M 50450001 Data Time: 3/16/2023 8:20 AM	I
	A1: Rainfall - 24-hour	
and the	72.4 F     B2: Relative Humidity     61.3 %	
	C1: Wind Direction 2 degrees (N) C2: Wind Gust 16 mph	
	C3: Wind Speed 8 mph = 승 ☆	
	Absolute Humidity 4.3 g/m³ ♢ ☆	/
	Dew Point 29.5 F	

Nutrient Measuremen



2023-2024 **PRODUCT CATALOG** 



Celebrating **35 YEARS!** 

# **Spectrum**<sup>°</sup> Technologies, Inc.

At Spectrum Technologies, we pride ourselves on helping our valued customers transform plant measurements into more profitable growing decisions. Since 1987, we have manufactured and distributed affordable, leading-edge plant measurement technology to agricultural, horticultural, environmental, and turf markets throughout the world, serving more than 14,000 customers in over 80 countries.

We proudly work alongside researchers, growers, golf course superintendents and industry suppliers to provide a broad line of innovative devices and software for better crop environmental monitoring, nutrient management, soil moisture measurement, irrigation scheduling and pest management.

Our products will positively impact the way you grow your crops; therefore, we stand behind every product with our 100% Satisfaction Guarantee. Our friendly and knowledgeable product support team is available to answer any questions you may have, whether you are a new customer or have worked with us for years.

Thank you for your support and commitment to innovation. We look forward to partnering with you to help you continue to grow.

Sincerely, Mike Thurm

Mike Thurow CEO & Founder Spectrum Technologies, Inc.



Online	www.specmeters.com
E-mail	info@specmeters.com
Phone	1 (800) 248-8873 (toll free US & Canada) 1 (815) 436-4440
Fax	1 (815) 436-4460
Address	3600 Thayer Court Aurora, IL 60504 USA



# **COMPANY OVERVIEW**

Spectrum Technologies, Inc. manufactures affordable, leading-edge measurement information technology for agricultural, horticultural, environmental and turf markets worldwide.

We develop peak plant performance tools for better field output. Using the most advanced plant measurement technology, we provide growers with actionable plant health data that translates into more profitable decisions.

# **INDUSTRY FUTURE**

With consumers demanding higher quality food and environmental conditions, the need for measurement and monitoring technology continues to grow. The need to conserve resources such as soil and water will drive the need to create more measurement information technology.



# PRODUCTS

WEATHER Temperature, Light, Wind, Rain, Relative Humidity and Leaf Wetness Monitoring







#### SOIL MOISTURE & QUALITY MEASUREMENT

Soil Moisture, Soil Compaction, Soil EC and Water Quality Meters



# pH, EC, Na<sup>+</sup>, K<sup>+</sup>, NO<sub>2</sub>, Ca<sup>2+</sup>

and NDVI Meters

# TABLE OF CONTENTS WEATHER MONITORING

- 4-7 WatchDog Wireless Weather Stations\*
- 8 WatchDog Retrievers & Pups\*
- 9-11 WatchDog Sensors & Accessories
- 12-13 Build Your Own Pup & Retriever Network
- 14-15 SpecConnect Cloud Service\*/WatchDog App
- 16-17 WatchDog Station Data Loggers\*
- 18 WatchDog Micro Weather Stations\*
- 19 WatchDog A&B Series Data Loggers
- 20 WatchDog Product Comparison Chart
- 21 SpecWare Software\*
- 22 WatchDog Sprayer Station\*
- 23 WatchDog Portable Wind Sensor

#### **IPM/PLANT HEALTH**

- 24 Full Spectrum PAR Light
- 25 LightScout Handheld Light Meters
- 26 SPAD Chlorophyll Meter
- 27 FieldScout Chlorophyll\* & NDVI Meters

#### **SOIL PROPERTIES**

- 28 Water Quality Meters
- 29 FieldScout Mobile App
- 30-31 FieldScout TDR Series Soil Moisture Meters
- 32 WaterScout Irrigation Stations\*
- 33 WaterScout Soil Moisture Sensors\*
- 34 WaterScout Profiler **NEW!**
- 35 FieldScout Direct Soil EC Meter (Soil & Nutrients)\*
- 36 FieldScout TruFirm Turf Firmness Meter
- 37 FieldScout Soil Compaction Meters\*

#### NUTRIENT MEASUREMENT

38-39 LAQUA Twin Nutrient Meters (pH, EC, Na<sup>+</sup>, K<sup>+</sup>, NO<sub>3</sub><sup>-</sup>, Ca<sup>2+</sup>)

#### \*Award Winning Innovations

Since 1987, Spectrum Technologies has received 25 AE50 Awards from the American Society of Agricultural and Biological Engineers, demonstrating deep commitment to innovation and quality. Look for our award-winning products throughout our catalog.

Requires SpecConnect Subscription



# NEW OPTIONS FOR YOUR WIRELESS WEATHER STATION!

For years, our integrated WatchDog Wireless Weather Stations have provided the ability to measure essential crop data needed to make informed decisions regarding irrigation, frost, insect and disease control and nutrient management.

As we continue to innovate, our newest models come equipped with even more available sensor ports. Offering **EIGHT** general, plus one sensor port dedicated to wind speed and direction, your measurement options have expanded.

#### HOW DO I KNOW WHICH MODEL FITS MY NEEDS?

First, decide what measurements are important to you, then choose the model most closely tailored to your needs. Finally, purchase any additional sensors to collect all the information you need. To help guide your decision, see the chart below to clarify what each model offers.

More data provides better decision making and better return on your investment. Respond quickly and reduce crop damage with frost/temperature alerts direct to your phone when you add the frost alert package in SpecConnect. Use real-time data to respond to changing weather conditions and make timely, smart decisions.

Use our free WatchDog Mobile app to get your new weather station up and running quickly. Alternatively, configure your station from your PC using SpecConnect.

Cellular or wifi subscriptions allow data from your weather station to be sent to the SpecConnect cloud. Use your PC or the free WatchDog Mobile app to view current conditions on your phone. With the SpecConnect cloud, you can easily view reports for degree days, chill hours, disease and insect pressure, monthly weather reports, soil moisture trends and more. Use our custom reports feature to gather the data that is meaningful to you.

#### **PRODUCT COMPARISON**

	3550 ET Weather Station	3250 ET Weather Station	3540 Weather Station	3240 Weather Station	3220 Rain Station	3210 Temp/RH Frost Station	3230 Plant Growth Station	3580 Sensor Station	Range	Accuracy
Air Temperature	Inclu	uded	Inclu	ıded	Included	Included	Included	Optional (external port)	-40°F to 257°F (-40°C to 125°C)	± 0.54°F (-40°F to 194°F)
Relative Humidity	Inclu	uded	Inclu	ıded	Included	Included	Included	Optional (external port)	0 to 100%	± 2% @ 77°F (25°C)
Rainfall	Inclu	uded	Inclu	ıded	Included	Optional	Optional	Optional	0.01" (0.254mm) resolution	± 2% at <2" (5cm)/hour
Wind Speed	Inclu	ıded	Inclu	ıded	Optional	Optional	Optional	Optional	0, 1 to 200mph (0, 1 to 322km/h)	± 2mph (± 3km/h) ± 5%
Wind Direction	Inclu	uded	Inclu	ıded	Optional	Optional	Optional	Optional	1°-359°, 1° increments	±3°
Light Sensor	Solar Ra Inclu		Opti (extern		Optional (external port)	Optional (external port)	PAR Sensor Included	Optional (external port)	0 to 1500W/m <sup>2</sup> (0 to 3000µMol/m <sup>2</sup> s)	±5%
Available External Sensor Ports	5	1	6	2	2	2	1	8		
Compatible With WaterScout Profiler	Yes	No	Yes	No	No	No	No	Yes		

The NEW WaterScout Profiler (Page 34) is only compatible with the 3500 Weather Station Models



NEV

**Requires SpecConnect Subscription** 

## Wireless ET Weather Station

Monitor Evapotranspiration (ET) data to know how much water your crops are using

#### OUR MOST POPULAR MODEL!

**INCLUDED MEASUREMENTS:** Wind Speed/Direction, Temperature, Relative Humidity, Rainfall and Solar Radiation

# **NEW!** Model 3550 with FIVE additional sensor ports to measure soil moisture, leaf wetness and more! (see pages 18-20)

3550MU WatchDog Wireless ET Station LTE-M Modem - US/Canada/Mexico 3550ME WatchDog Wireless ET Station LTE-M Modem - GLOBAL (*Outside US/Canada/Mexico*) 3550C4 WatchDog Wireless ET Station LTE CAT-4 (4G) Modem - US/Canada/Mexico 3550CA WatchDog Wireless ET Station LTE CAT-4 (4G) Modem - APAC 3550CE WatchDog Wireless ET Station LTE CAT-4 (4G) Modem - Europe 3550CG WatchDog Wireless ET Station LTE CAT-4 (4G) Modem - Latin America 3550WF WatchDog Wireless ET Station Wi-Fi Modem

#### If you only need one additional sensor port, choose one of these 3250 models:

3250MU WatchDog Wireless ET Station LTE-M Modem - US/Canada/Mexico
3250ME WatchDog Wireless ET Station LTE-M Modem - GLOBAL (*Outside US/Canada/Mexico*)
3250C4 WatchDog Wireless ET Station LTE CAT-4 (4G) Modem - US/Canada/Mexico
3250CA WatchDog Wireless ET Station LTE CAT-4 (4G) Modem - APAC
3250CE WatchDog Wireless ET Station LTE CAT-4 (4G) Modem - Europe
3250CG WatchDog Wireless ET Station LTE CAT-4 (4G) Modem - Latin America

## Wireless Weather Station

Monitor weather conditions for more profitable crops and field activities

**INCLUDED MEASUREMENTS:** Wind Speed/Direction, Temperature, Relative Humidity, Rainfall

# **NEW!** Model 3540 with SIX additional sensor ports to measure soil moisture, leaf wetness and more! (see pages 18-20):

3540MU WatchDog Wireless Station LTE-M Modem - US/Canada/Mexico
3540ME WatchDog Wireless Station LTE-M Modem - GLOBAL (*Outside US/Canada/Mexico*)
3540C4 WatchDog Wireless Station LTE CAT-4 (4G) Modem - US/Canada/Mexico
3540CA WatchDog Wireless Station LTE CAT-4 (4G) Modem - APAC
3540CE WatchDog Wireless Station LTE CAT-4 (4G) Modem - Europe
3540CG WatchDog Wireless Station LTE CAT-4 (4G) Modem - Latin America
3540WF WatchDog Wireless Station Wi-Fi Modem

#### If you only need two additional sensor ports, choose one of these 3240 models:

3240MU WatchDog Wireless Station LTE-M Modem - US/Canada/Mexico
3240ME WatchDog Wireless Station LTE-M Modem - GLOBAL (*Outside US/Canada/Mexico*)
3240C4 WatchDog Wireless Station LTE CAT-4 (4G) Modem - US/Canada/Mexico
3240CA WatchDog Wireless Station LTE CAT-4 (4G) Modem - APAC
3240CE WatchDog Wireless Station LTE CAT-4 (4G) Modem - Europe
3240CG WatchDog Wireless Station LTE CAT-4 (4G) Modem - Latin America
3240WF WatchDog Wireless Station Wi-Fi Modem







**Requires SpecConnect Subscription** 

## 3210 Wireless Temperature/RH Frost Station

Prevent frost damage with temperature alerts sent directly to your phone (requires frost alert package subscription on SpecConnect). Monitor site-specific conditions for insect and disease pressure with an optional leaf wetness sensor.

INCLUDED MEASUREMENTS: Temperature, Relative Humidity

3210MU WatchDog Wireless Frost Station LTE-M Modem - US/Canada/Mexico
3210ME WatchDog Wireless Frost Station LTE-M Modem - GLOBAL (*Outside US/Canada/Mexico*)
3210C4 WatchDog Wireless Frost Station LTE CAT-4 (4G) Modem - US/Canada/Mexico
3210CA WatchDog Wireless Frost Station LTE CAT-4 (4G) Modem - APAC
3210CE WatchDog Wireless Frost Station LTE CAT-4 (4G) Modem - Europe
3210CG WatchDog Wireless Frost Station LTE CAT-4 (4G) Modem - Latin America
3210WF WatchDog Wireless Frost Station Wi-Fi Modem

## 3220 Wireless Rain Station

Monitor rainfall and temperature/humidity in remote fields to effectively manage irrigation scheduling and adjust field activities to avoid soil compaction. An essential solution for storm water management.

#### **INCLUDED MEASUREMENTS:** Temperature, Relative Humidity, Rainfall

3220MU WatchDog Wireless Station LTE-M Modem - US/Canada/Mexico

3220ME WatchDog Wireless Station LTE-M Modem - GLOBAL (Outside US/Canada/Mexico)

3220C4 WatchDog Wireless Station LTE CAT-4 (4G) Modem - US/Canada/Mexico

3220CA WatchDog Wireless Station LTE CAT-4 (4G) Modem - APAC

3220CE WatchDog Wireless Station LTE CAT-4 (4G) Modem - Europe

3220CG WatchDog Wireless Station LTE CAT-4 (4G) Modem - Latin America

3220WF WatchDog Wireless Station Wi-Fi Modem

#### **OPTIONS:**

6

Two available sensor ports to monitor site-specific conditions:

- Add a soil moisture sensor to know what effect the rain has on the actual moisture in the soil
- Add a leaf wetness sensor to monitor disease and insect pressure
- OR add both soil moisture and leaf wetness sensors





**Requires SpecConnect Subscription** 

## 3230 Wireless Plant Growth Station

Grow high quality, profitable plants by measuring Daily Light Integral (DLI), Vapor Pressure Deficit (VPD), Day/Night Temperature Difference (DIF) and more! (Includes aluminum stand for bench use)

**INCLUDED MEASUREMENTS:** Quantum (PAR) Light, Temperature, Relative Humidity

**THREE MODELS!** Choose the one that matches your supplemental lighting

**STANDARD (3230XX):** Includes the 3668S Par Light sensor to measure broadband light sources such as Sunlight, HPS, HID and Fluorescent **PRO (3230XXP):** Includes the 3668A Full-Spectrum Par Light sensor to measure all light sources, including LED

**ASPIRATED (3230XXA):** Includes an aspirated radiation shield for the temperature/humidity sensor, plus the 3668A Full-Spectrum PAR Light sensor to measure all light sources, including LED

3230(MU)/(P)/(A) WatchDog Wireless Plant Growth Station LTE-M Modem - US/Canada/Mexico 3230(ME)/(P)/(A) WatchDog Wireless Plant Growth Station LTE-M Modem - GLOBAL (*Outside US/Canada/Mexico*) 3230(C4)/(P)/(A) WatchDog Wireless Plant Growth Station LTE CAT-4 (4G) Modem - US/Canada/Mexico 3230(CA)/(P)/(A) WatchDog Wireless Plant Growth Station LTE CAT-4 (4G) Modem - APAC 3230(CE)/(P)/(A) WatchDog Wireless Plant Growth Station LTE CAT-4 (4G) Modem - Europe 3230(CG)/(P)/(A) WatchDog Wireless Plant Growth Station LTE CAT-4 (4G) Modem - Latin America 3230(WF)/(P)/(A) WatchDog Wireless Plant Growth Station LTE CAT-4 (4G) Modem - Latin America

## 3580 Wireless Sensor Station

Monitor the plant inputs that are important to you, perfect when multiple sensors of the same type are needed

OUR MOST VERSATILE MODEL! CHOOSE EVERY SENSOR AND MEASURE WHAT YOU NEED.

If you are in an environment where measuring soil moisture is important, this station model is your solution. Measure soil moisture and temperature at different depths and have data immediately accessible to you. Compatible with the WaterScout Soil Moisture Profiler.

**INCLUDED MEASUREMENTS:** None included, ideal where multiple sensors are needed of your own choice

3580MU WatchDog Wireless Sensor Station LTE-M Modem - US/Canada/Mexico
3580ME WatchDog Wireless Sensor Station LTE-M Modem - GLOBAL (*Outside US/Canada/Mexico*)
3580C4 WatchDog Wireless Sensor Station LTE CAT-4 (4G) Modem - US/Canada/Mexico
3580CA WatchDog Wireless Sensor Station LTE CAT-4 (4G) Modem - APAC
3580CE WatchDog Wireless Sensor Station LTE CAT-4 (4G) Modem - Europe
3580CG WatchDog Wireless Sensor Station LTE CAT-4 (4G) Modem - Latin America
3580WF WatchDog Wireless Sensor Station Wi-Fi Modem



# WATCHDOG RETRIEVER & PUPS

#### View Data on the WatchDog App, Integrates with SpecWare Software



Our Retriever & Pups Solution sends real time data to your laptop, tablet or smartphone, anywhere you can access the internet. Trust the data and eliminate the guesswork! Each Retriever can support up to 12 Pups. Each Pup can support four different sensors and you can receive customized threshold alerts. Our sensors measure everything from soil moisture to light, wind, rain, humidity and more.

# Expand your network by adding WatchDog Weather Stations to bring data from every corner of your property directly to you.

The 3000 Series Wireless Weather Stations are available with wireless mesh radios to fully participate in Retriever and Pup networks. Setup is easy with the modular design that includes the integral solar panel and rechargeable battery for reliable power. Customize your stations with additional sensors that meet your needs. (*Note: Sensors shown here are not included with the station, but can be purchase separately*)

#### 3240DU Weather Pup Station + 6470-20 Soil Moisture/EC/Temperature Sensor\_



6470-20



#### 3250DU ET Pup Station

Monitor evapotranspiration (ET) to effectively manage irrigation with respect to soil moisture loss. Includes sensors for Rain, Temperature/RH, Solar Radiation and Wind Speed and Direction.



#### 3220DU Rain Pup Station + 3666 Leaf Wetness Sensor

Monitor rainfall for more effective irrigation scheduling and to adjust field activities to avoid soil compaction. Monitor and note site-specific conditions for disease and insect pressures.



## **3900 Irrigation Pup Station**

Flexibly monitor both soil moisture and/or EC in a variety of soil textures for better irrigation decisions.



# **SENSOR OPTIONS**

# SOIL SENSORS

SOIL SEINS				
		6470-6	WaterScout SMEC300 Sensor with 6' (1.8m) Cable	
WaterScout SMEC300	MEASURES: Soil Moisture (Volumetric Water Content), EC, Temperature VWC: 0 - Saturation (typically 50%), ACCURACY: ±3% EC: 0 - 10mS/cm, Accuracy: ±2%	6470-20	WaterScout SMEC300 Sensor with 20' (6.1m) Cable	Sectors" WATERSCOT
Soil Moisture/EC/ Temperature Sensor	COMPATIBILITY: WatchDog 3000, 2000 and 1000 Series Stations and Pups Requires Purchase of WaterScout Calibration Device for accurate EC measurement	6470CAL3V	WaterScout Calibration Device	
		2251	Conductivity Standard 1.41mS/cm, 250mL	
WaterScout SM100	MEASURES: Soil Moisture (Volumetric Water Content) VWC: 0 - Saturation (typically 50%), ACCURACY: ±3%	6460	WaterScout SM100 Sensor with 6' (1.8m) Cable	Surveyord Marcold (D) (*
Soil Moisture Sensor	COMPATIBILITY: WatchDog 3000, 2000 and 1000 Series Stations and Pups	6460-20	WaterScout SM100 Sensor with 20' (6.1m) Cable	Average WATCHDUCH
Watermark	MEASURES: Soil Moisture	6450WD	Watermark Sensor with 11' (3.3m) Cable	
Soil Moisture Sensor	TENSION: 0 - 200 centibars COMPATIBILITY: WatchDog 3000, 2000 and 1000 Series Stations and Pups	6450WD20	Watermark Sensor with 25' (7.6m) Cable	- SPOROOP
External (Soil)	MEASURES: Soil, Air or Water Temperature	3667	External (Soil) Temperature Sensor with 6' (1.8m) Cable	
Temperature Sensor	RANGE: -25°F to 212°F (-32°C to 100°C), ACCURACY: ±1°F (0.5°C) COMPATIBILITY: WatchDog 3000, 2000 and 1000 Series Stations and Pups	3667-20	External (Soil) Temperature Sensor with 20' (6.1m) Cable	
LIGHT SEN	SORS			
Full Spectrum Quantum PAR Light Sensor	Accurately measures light intensity across the full PAR spectrum, including LED lights MEASURES: PAR light between 400-700 nanometers RANGE: 0–3000 μmol/m <sup>2</sup> s <sup>-1</sup> , ACCURACY: ± 5% COMPATIBILITY: WatchDog 3000 and 2000 Series Stations and Pups	3668A	Full Spectrum Quantum PAR Light Sensor	LP
	MEASURES: PAR Light between 400 - 700 nanometers from broadband sources Sensor bars average PAR light readings to minimize the effects of small shadows	3668S	LightScout Quantum Light Sensor	
LightScout Quantum Light Sensors	Sensor bars are 19" (48cm) long and include mounting brackets RANGE for 1000 Series Micro Stations: 0 - 2500μmol m <sup>-2</sup> s <sup>-1</sup> , ACCURACY: ±5% RANGE for all other Stations and Pups: 0 - 3000μmol m <sup>-2</sup> s <sup>-1</sup> , ACCURACY: ±5%	366813	LightScout Quantum Light 3 Sensor Bar	No. of Concession, Name
	COMPATIBILITY: WatchDog 3000, 2000 and 1000 Series Stations and Pups	366856	LightScout Quantum Light 6 Sensor Bar	Carbon Carbon
LightScout Silicon Pyranometer	MEASURES: Solar Radiation between 300 and 1100 nanometers RANGE for 1000 Series Micro Stations: 0 to 1250W/m <sup>2</sup> , ACCURACY: ±5% RANGE for all other Series and Pups: 0 to 1500W/m <sup>2</sup> , ACCURACY: ±5% COMPATIBILITY: WatchDog 3000, 2000 and 1000 Series Stations and Pups	36701	LightScout Silicon Pyranometer	
LightScout UV Light Sensor	MEASURES: UV Radiation between 250 to 400 nanometers RANGE: 0-200 $\mu$ mol m <sup>-2</sup> s <sup>-1</sup> , ACCURACY: ±5% COMPATIBILITY: WatchDog 3000, 2000 and 1000 Series Stations and Pups	36761	LightScout UV Light Sensor	
ENVIRON	MENTAL SENSORS			
Temperature (Micro) Sensor	MEASURES: Surface Temperature of leaves, buds and other tiny mediums RANGE: -25°F - 212°F (-32°C - 100°C), ACCURACY: ±1°F (0.5°C) COMPATIBILITY: WatchDog 3000, 2000 and 1000 Series Stations and Pups	36675	Temperature (Micro) Sensor	
Tipping Bucket Rain Collector	MEASURES: Rainfall in 1/100 inch increments, self emptying and freeze resistant RANGE: 0.01" (0.25mm) ACCURACY: <2" (5cm) per hour COMPATIBILITY: WatchDog 3000, 2000 and 1000 Series Stations	3665R	Tipping Bucket Rain Collector	
Leaf Wetness Sensor	MEASURES: Leaf wetness with a resistance-based sensor designed to replicate a leaf RANGE: 0 (dry) to 15 (wet) COMPATIBILITY: WatchDog 3000, 2000 and 1000 Series Stations and Pups	3666	Leaf Wetness Sensor	

# DIGITAL SENSORS & MISCELLANEOUS ACCESSORIES

DIGITAL Digital Temperature/RH Sensor with Aspirated Radiation Shield	SENSORS (FOR WATCHDOG PUPS & 3500 MC MEASURES: Temperature, Relative Humidity, includes 6' (2m) cable and solar charging system to power internal fan RANGE: -40°F to 212°F (-40°C to 100°C), 0 to 100% RH ACCURACY: ±0.54°F from 50°F to 131°F (±0.3°C from 10°C to 55°C), ±2.5% RH OPERATING TEMPERATURE: 14°F to 140°F (-10°C to 60°C)	DEL WE 3613ARS	ATHER STATIONS) Temperature/RH Sensor with Aspirated Radiation Shield
Digital Temperature/RH Sensor with Passive Radiation Shield	MEASURES: Temperature, Relative Humidity, includes 6' (2m) cable RANGE: -40°F to 212°F (-40°C to 100°C), 0 to 100% RH ACCURACY: ±0.54°F from 50°F to 131°F (0.3°C from 10°C to 55°C), ±2.5% RH	3613THS	Temperature/RH Sensor with Passive Radiation Shield
Digital Rain Collector	MEASURES: Rainfall in 1/100 inch increments, self-emptying and freeze resistant RANGE: 0.01", 0.25mm, ACCURACY: $\pm 2\%$ at < 2" (5cm) per hour	3665RD	Digital Rain Collector
Digital Anemometer	MEASURES: Wind Speed/Direction, includes 40' cable RANGE: 0 - 359°, ACCURACY: ±3° RANGE: 0, 1 to 200mph (0, 1 to 322km/h, ACCURACY: ±2mph (±3km/h), ±5%	3305ADD	Digital Anemometer
MISCELI	ANEOUS SENSOR CABLES		
General Input	Connect non-WatchDog Sensors to your WatchDog Station Item 3673 RANGE: 0 - 3V, ACCURACY: ±0.005V	3673	0-3V Input Cable
Cables	Item 3674 RANGE: 0 - 20.1mA, ACCURACY: ±1% COMPATIBILITY: WatchDog 3000, 2000 and 1000 Series Stations and Pups	3674	4-20mA Input Cable
Sensor Extension Cable	20' (6m) Extension for all sensors (except digital), connect up to 3 cables per sensor	3664	Sensor Extension Cable
MISCELI	ANEOUS ACCESSORIES		
Tripod Mount	Rugged galvanized steel folding tripod and 3' (1m) pole	3396TPS	Tripod Mount with Ground Stakes
		3396TP	Tripod Mount without Ground Stakes
Bird Guard	Reduce debris and maintenance, improve accuracy Adjustable to fit 8" diameter rain collectors	3665BG	Bird Guard
Radiation Shield	Protect your Micro Station or Data Logger from rain and measurement-distorting solar radiation COMPATIBILITY: 1000 Series Micro Stations and A-Series Data Loggers	3663A	Radiation Shield
Sliding Enclosure	Water resistant, mounts to pole or post COMPATIBILITY: 1000 Series Micro Stations	3658A	Sliding Enclosure
Waterproof Enclosure	Clamshell Enclosure COMPATIBILITY: 1000 Series Micro Stations (Models 1400 or 1200, plus soil sensors)	3659WD1	Waterproof Enclosure
Alarm Output Module	Triggers an external device based on a sensor reading COMPATIBILITY: WatchDog 2000 Series Stations (Full and Mini)	3672	Alarm Output Module

# **COMMUNICATION & CABLE OPTIONS**

Mid-Range Wireless Communications Up to 2 miles (3km) away (requires ine of sight from Station to Base).Experience the advantages of real-time weather information by connecting your 2000 Series Remote Weather Stations to a PC up to 2 miles (3km) away (requires a sight from Station to Base).3393BMid-Range Wireless Base StationMid-Range Wireless Op to 2 miles (3km)Base station features a weatherproof case and 50' (15m) cable (terminating in a 9-pin serial connection) to allow high mounting for the greatest range. Remotes include whip antenna, solar panel and rechargeable batteries (900 MHz).3393WMid-Range Wireless for Remote StationWatchDog 1000/2000 Series Data ShuttleTransport weather data from your 2000 Series Stations or 1000 Series Micro or 12 Micro Stations). Includes soft-sided case (also available separately as ltem 7500). Requires SpecWare Basic or Pro.3679WD1WatchDog 1000/2000 Data ShuttleDirect Connect Cables for 3500 Model & 2000 Series Watther StationsConnect your WatchDog Weather Station directly to your PC with a 75' (22.8m) able, 9-pin serial connection on PC end, may require USB adapter (Item 3661U9)3660-755P 3660DP75' (22.8m) Powered Direct Connect Cables, for 3200 Model & 2000 Series Watther Stations and RetrieversConnect your WatchDog Weather Station directly to your PC with a 75' (22.8m) able, 9-pin serial connection on PC end, may require USB adapter (Item 3661U9)392/C75' (22.8m) Powered Direct Connect Cable, includes AC adapter; no surge protectorsDirect Connect Cables for 3200 Model Weather Stations and RetrieversConnect your WatchDog Weather Station directly to your PC with a 75' (22.8m) able, 9-pin serial connection on PC end, may
Up to 2 miles (3km)       Base station features a weatherproof case and 50 (15m) cable (terminating in a 9-pin serial connection) to allow high mounting for the greatest range. Remotes include whip antenna, solar panel and rechargeable batteries (900 MHz).       3393W       Mid-Range Wireless for Remote Station         WatchDog 1000/2000       Transport weather data from your 2000 Series Stations or 1000 Series Micro Stations to your host PC. Holds data for multiple stations (up to 5 Full, 10 Mini, or 12 Micro Stations). Includes soft-sided case (also available separately as Item 7500). Requires SpecWare Basic or Pro.       3679WD1       WatchDog 1000/2000 Data Shuttle         COMMUNICATION CABLES       5000. Requires SpecWare Basic or Pro.       3660-755P       75' (22.8m) Direct Connect Cable, includes surge protectors for both ends of the cable connection         Cables for 3500       Connect your WatchDog Weather Station directly to your PC with a 75' (22.8m) cable, 9-pin serial connection on PC end, may require USB adapter (Item 3661U9)       3600-755P       75' (22.8m) Powered Direct Connect Cable, includes AC adapter; no surge protectors         Direct Connect       Connect your WatchDog Weather Station directly to your PC with a 75' (22.8m) cable, 9-pin serial connection on PC end, may require USB adapter (Item 3661U9)       3927C75       75' (22.8m) Powered Direct Connect Cable, includes AC adapter; no surge protectors         Direct Connect       Connect your WatchDog Weather Station directly to your PC with a 75' (22.8m) cable, 9-pin serial connection on PC end, may require USB adapter (Item 3661U9)       3927C75       75' (22.8m) Powered Direct Connect Cable, includes AC adapter; no
WatchDog 1000/2000       Stations to your host PC. Holds data for multiple stations (up to 5 Full, 10 Mini, or 12 Micro Stations). Includes soft-sided case (also available separately as Item 7500). Requires SpecWare Basic or Pro.       3679WD1       WatchDog 1000/2000 Data Shuttle         COMMUNICATION CABLES       500       500       500       500       500       500         Direct Connect Cables for 3500 Model & 2000 Series Weather       Connect your WatchDog Weather Station directly to your PC with a 75' (22.8m) cable, 9-pin serial connection on PC end, may require USB adapter (Item 3661U9)       3660-75SP       75' (22.8m) Powered Direct Connect Cables for 3200 Connect your WatchDog Weather Station directly to your PC with a 75' (22.8m) cables for 3200 Model Weather       3660-75SP       75' (22.8m) Powered Direct Connect Cable, includes AC adapter; no surge protectors         Direct Connect Cables for 3200 Model Weather Stations and       Connect your WatchDog Weather Station directly to your PC with a 75' (22.8m) cable, 9-pin serial connection on PC end, may require USB adapter (Item 3661U9)       3927C75       75' (22.8m) Powered Direct Connect Cable, includes AC adapter; no surge protectors
Direct Connect       3660-755P       75' (22.8m) Direct Connect Cable, includes surge protectors for both ends of the cable connection         Connect your WatchDog Weather Station directly to your PC with a 75' (22.8m) cable, 9-pin serial connection on PC end, may require USB adapter (Item 3661U9)       3660-755P       includes surge protectors for both ends of the cable connection         Direct Connect       36600-755P       75' (22.8m) Powered Direct Connect       75' (22.8m) Powered Direct Connect         Direct Connect       3660DP       75' (22.8m) Powered Direct Connect       75' (22.8m) Powered Direct Connect         Connect your WatchDog Weather Station directly to your PC with a 75' (22.8m) cable, 9-pin serial connection on PC end, may require USB adapter (Item 3661U9)       3927C75       75' (22.8m) Powered Direct Connect         Connect your WatchDog Weather Station directly to your PC with a 75' (22.8m) cable, 9-pin serial connection on PC end, may require USB adapter (Item 3661U9)       3927C75       75' (22.8m) Powered Direct Connect
irect Connect ables for 3500 lodel & 2000 eries Weather tations       Connect your WatchDog Weather Station directly to your PC with a 75' (22.8m) cable, 9-pin serial connection on PC end, may require USB adapter (Item 3661U9)       3660-75SP       includes surge protectors for both ends of the cable connection 75' (22.8m) Powered Direct Connect Cable, includes AC adapter; no surge protectors         irect Connect ables for 3200 lodel Weather tations and       Connect your WatchDog Weather Station directly to your PC with a 75' (22.8m) cable, 9-pin serial connection on PC end, may require USB adapter (Item 3661U9)       3927C75       75' (22.8m) Powered Direct Connect Cable, includes AC adapter; no surge protectors
reries Weather tations       cable, 9-pin serial connection on PC end, may require USB adapter (Item 366109)       75' (22.8m) Powered Direct Connect Cable, includes AC adapter; no surge protectors         Direct Connect tables for 3200 Nodel Weather tations and       Connect your WatchDog Weather Station directly to your PC with a 75' (22.8m) cable, 9-pin serial connection on PC end, may require USB adapter (Item 366109)       3927C75       75' (22.8m) Powered Direct Connect Cable, includes AC adapter; no surge protectors
Cables for 3200Connect your WatchDog Weather Station directly to your PC with a 75' (22.8m)75' (22.8m)Model Weather Stations andConnect your WatchDog Weather Station directly to your PC with a 75' (22.8m)3927C75Stations andConnect your WatchDog Weather Station on PC end, may require USB adapter (Item 3661U9)3927C75Cable, 9-pin serial connection on PC end, may require USB adapter (Item 3661U9)Cable, includes AC adapter; no surge protectors
hort Range Use short-range modems to maintain signal on wired connections up to 4,000' Iodem Pair (1.2km), 9-pin serial connection on PC end, may require USB adapter (Item 3661U9) <sup>3365WD2</sup> Short Range Modem Pair
JSB to 3.5mm Stereo Plug Connect WatchDog and FieldScout devices directly to your computer's USB port 3661U USB to 3.5mm Stereo Plug Adapter Adapter
JSB to 9 Pin Connect 9 Pin serial cables (such as Item 3660-75SP) directly to your 3661U9 USB to 9 Pin Serial Adapter computer's USB port

# **BUILD YOUR OWN PUP & RETRIEVER NETWORK**

STEP 1 PUPS

#### HOW MANY?

ARE YOU CONNECTING TO OTHER WEATHER STATIONS?

> DO YOU HAVE ANY OBSTACLES SUCH AS TREES, BUILDINGS, HIGH/LOW SPOTS THAT MAY INHIBIT TRANSMISSION?



WHAT ARE YOU MEASURING?

WHAT INFLUENCES YOUR CROP MOST?

WHAT ELSE DO YOU WANT TO KNOW?



## **CHOOSE YOUR PUPS**

#### **General WatchDog Pup Information**

- Communication range of 2,500 ft (about 1/2 mile), line-of-sight installation between devices
- Pups act as repeaters to get data to the Retriever
- 900 MHz radios in this catalog 868 MHz also available for International use (contact for details)

#### **3000 Series Pup Weather Station**

Choose from 4 pre-packaged weather stations based on your needs: 3xxxDU WatchDog Wireless Weather Pup Station, 900Mhz - North America and Other 3xxxDA WatchDog Wireless Weather Pup Station, 917Mhz - Australia/New Zeland 3xxxDE WatchDog Wireless Weather Pup Station, 868Mhz - Europe

#### 3900 WatchDog Sensor Pup

- Connect up to 4 external sensor inputs per Pup
- Transmits data to Retriever (directly or via other Pups)
- Includes 6 lithium AA batteries (Solar Power under Step 4 Optional Accessories)
- Single button operation: check battery status, signal strength and join sensor network
- Tri-colored LEDs indicate battery level, signal strength and data communication status

#### 3902 WatchDog Repeater Pup

- Serves as "signal booster" to provide a path for signal transmission around obstacles or to extend range
- No sensor inputs of its own
- Includes 6 lithium AA batteries (Solar Power under Step 4 Optional Accessories)

### **CHOOSE YOUR SENSORS**

Choose sensors for what you will measure. Choose up to 2 sensors for 3000 Series Pup Weather Stations and up to 4 sensors per WatchDog Sensor. Pup 3613ARS Temperature/RH Sensor with Aspirated Radiation Shield 3613THS Temperature/RH Sensor with Passive Radiation Shield 3665RD Digital Rain Collector with Bird Guard (Sensor Pup Only) 3305ADD Digital Anemometer (Sensor Pup Only) 6470-20 WaterScout SMEC 300 Sensor with 20' (6.1m) Cable 6460-20 WaterScout SM 100 Sensor with 20' (6.1m) Cable 6450WD20 Watermark Sensor with 25' (7.6m) Cable 3667 External (Soil) Temperature Sensor with 6' (1.8m) Cable 3666 Leaf Wetness Sensor 3670I LightScout Silicon Pyranometer 3668S LightScout Quantum Light Sensor

#### **ADD YOUR RETRIEVER**

# Receives all data from Pup network, each Retriever supports up to 12 Pups. **3910 WatchDog Retriever**

- Includes USB Flash Drive and USB data cable
- Includes 6 lithium AA batteries, can also be powered by DataScout modem, Direct-Connect cable, or Solar Power Package (see Step 4 Optional Accessories)
- Single button operation: switch modes, download data, upload configuration and check battery status
- Tri-colored LEDs indicate mode, battery level, data communication status and configuration status
- Non-volatile memory preserves your logged data, even when the batteries are removed
- 900 MHz radios (868 MHz also available for International use contact for details)



WatchDog

# **BUILD YOUR OWN PUP & RETRIEVER NETWORK**



#### TRIPOD? BATTERY POWERED? SOLAR POWER?

## ADD OPTIONAL ACCESSORIES

Additional items you might want to add when setting up your network

#### 3654P10 Spec10 Pro Software

SpecWare Pro software version 10 or later may be used to view Pup data on PC. If using the SpecConnect Web Portal all data can be viewed online (SpecWare software not required).

**3999 Solar Power Package for Pups and Retrievers** Includes 5W solar panel and 6V 4.5Ah rechargeable battery

#### **3396TPS Tripod Mount with Stakes**

#### **3925 Antenna Extension Cable - 10' (3m)** Includes mounting bracket and hardware for use with Pups, Retrievers and DataScouts

#### 3927C75 PC Direct Connection Cable - 75' (23m)

Connect your Retriever directly to your PC. Includes power and data cables, AC/DC power adapter and DC plug adapter. Has 9-pin serial connection on PC end, may require USB adapter (Item 366IU9).

#### 3926 AC/DC Power Adapter

## **CHOOSE YOUR MODEM**

Plenty of choices to receive your data **DATAS** 

- Communicate data to the web using either a Cellular or Wi-Fi signal
- Single button operation: test communications, pair with station and check battery status
- Tri-colored LEDs indicate battery level, data communication and wireless signal/connection status
- Power Options: choose between solar power package which includes rechargeable battery and 5W solar panel, or Item 3926 AC/DC power adapter (Max 17VDC)
- Required for connection to SpecConnect, sold separately
- Provides power to attached WatchDog Stations and Retrievers

#### **Cellular Modems**

3928M LTE-M Modem - US/Canada/Mexico 3929M LTE-M Modem - GLOBAL (*outside US/Canada/Mexico*) 3933M LTE-CAT4 (4G) Modem - US/Canada/Mexico 3934M LTE-CAT4 (4G) Modem - Europe 3935M LTE-CAT4 (4G) Modem - APAC 3936M LTE-CAT4 (4G) Modem - Latin America 3999 Solar Power Module Add to existing modem at any time

#### WiFi Modems

**3920 WiFi Modem AC/DC Powered** Includes 3926 AC/DC Power Cord **3920S WiFi Modem Solar Powered** Includes solar panel and rechargeable battery



3928M DataScout Cellular Modem



#### Options

- 3910 WatchDog Retriever The DataScout Modem and the Retriever can share the power from the solar power package
  - 3925 Antenna Extension Cable available for installations with weak reception **Compatibility Requirements**
  - 2000 Series Full Weather Stations must be running firmware version 7.6 or above
  - WatchDog 2000 Series Mini Stations must be running firmware version 4.1 or above





#### WI-FI OR CELLULAR?



3928M DataScout Cellular Modem Mounted with a WatchDog Retriever

# MANAGE YOUR SITE DATA WHEREVER, WHENEVER

#### SpecConnect is a Cloud Based service that allows you to access the data from your compatible WatchDog and FieldScout products on demand from your phone, PC or tablet.

Use this powerful tool as a central point for viewing and evaluating real-time data instantaneously for better decisions. SpecConnect can help improve yield and quality, conserve resources, increase profits and decrease risk by viewing current weather conditions and factors.

Connect

- Configure your network from your computer, smartphone, or tablet
- Easy and simple to navigate •
- 100% customizable dashboard

<ul> <li>Supports multiple use</li> </ul>	r logins			Edit abs									± 4					
Custom Report Template	5		DASHBO					12.50			2100 100	1.200	3		Current (	Conditions		
Chill Hours Units and Portions*		Edit	EQUIPM			1	Rep	orts										
			REPORT			1	Multi	i Station/Ser	nsor Report			Hourly Repo	ort		ال ا	Absolute Humi	-	g/m <sup>3</sup>
Degree Days*		Edit				1. Contraction	Euro	pean Food S	Safety Admin	istratio	on Report	Single Statio	on Export	5 km/h	2	3. Dew Point	6 g/m³	
Irrigation - Watermark*	ET Repo		11/2	21/2022	to	12/20/20	22 Sp	pectrum 300	IOET Demo V		<b>30.9 F</b> B2: Relative Humidity		D1: Solar Radi Light	β km/h	₹0 (10)	VPD	24.6 F 13 kPa	۵ د
Irrigation Events K-Factor	Irrigation	Events	K-Factor							d	77.3 % C1: Wind Direction 310 degrees (NW)	N N	157 E1: Temperato		₩	Wet Bulb	28.2 F	J
Report Chart	Report	Chart														Delta T	2.7 F	4
ET Reference Chart	Date	Temp Low	Temp High	Temp Mean	RH Low	RH High	Solar Radiation	Wind Speed	Rainfall	Cu Rai						Heat Index	27.32 F	
3 inches	2022- 11-21	26.80	47.60	37.20	42.20	80.90	52.58	5.00	0.00	0.0						ET Ref - 24-hou 0.01	inches	
2 inches	2022- 11-22	24.20	53.60	38.90	38.00	86.40	52.34	2.00	0.00	0.0								
Se linches	2022- 11-23	28.70	59.80	44.25	54.90	85.10	51.44	2.00	0.00	0.0								
Ē									/									
0 inches																		
-1 inches									_									

## **INFORMATION AT YOUR FINGERTIPS**

- Map view allows you to see all station locations and Current Conditions
- Run Standard Reports to provide you with the data you need to make informed decisions
- Choose from a variety of Custom Report Templates
- Create your own **Custom Template** for full data analysis that can be downloaded
- Choose optional plant disease and insect models
- Receive customized alerts via text or email with the purchase of the Alerts Function
- Integrate with your current system by purchasing our API Service
- SpecConnect is compatible with:
  - WatchDog 3000 & 2000 Series Weather Stations
  - WatchDog 2000 Series Mini Stations
  - WatchDog Retriever & Pups •
  - FieldScout TDR 350/150
  - FieldScout TruFirm
  - Data file uploads for SC900, TDR300, SPAD, CM1000, TCM500



Ζ

# **SPECCONNECT SUBSCRIPTIONS**

3010XX       (*xx specifies region)         3030       SpecConnect Pro 1-Year WIFI Subscription (Per WatchDog Product)         FieldScout Subscription (1-3 FieldScout Products)         3035A       SpecConnect FieldScout Pro 1 Year Subscription (4-7 FieldScout Products)         3035B       SpecConnect FieldScout Pro 1 Year Subscription (8 or More FieldScout Products)         Additional Devices and Services         3040       Additional Login (1 Year)         3055       Additional VatchDog Pup Product - WiFi (1 Year)         3046       Additional WatchDog Pup Product - WiFi (1 Year)         3046       Additional WatchDog Pup Product - Cellular (1 Year)         3047       Additional WatchDog Pup Product - Cellular (1 Year)         3048       Additional WatchDog Pup Product - Cellular (1 Year)         3049       Eproactive in your management of diseases and insects by adding forecast models to your SpecConne subscription.         3040       Each package uses field-tested and validated algorithms along with your data to forecast the potential for the appearance of your crop's most notorious enemies         3040       Save money by spraying only when necessary         3095CH SpecConnect Tomato Alert Package       Required Sensors: Leaf Wetness and Temperature         Models Included: Tom Cast, Insect Models       3095CHP SpecConnect Apple/Pear Alert Package         Required Sensors: Leaf Wetness a		WatchDog Subscriptions
3010XX       (*xx specifies region)         3030       SpecConnect Pro 1-Year WiFi Subscription (Per WatchDog Product)         FieldScout Subscription (1-3 FieldScout Products)         3035A       SpecConnect FieldScout Pro 1 Year Subscription (4-7 FieldScout Products)         3035B       SpecConnect FieldScout Pro 1 Year Subscription (8 or More FieldScout Products)         Additional Devices and Services         3040       Additional Login (1 Year)         3055       Apple Service (One Time Charge)         3070       Alerts Function (1 Year) Up to 4 phone numbers/emails         3046       Additional WatchDog Pup Product - WiFi (1 Year)         3047       Additional WatchDog Pup Product - Cellular (1 Year)         3048       Additional WatchDog Pup Product - Cellular (1 Year)         3049       Disease and Insect Forecast Model Packages         Be proactive in your management of diseases and insects by adding forecast models to your SpecConnet subscription.         • Each package uses field-tested and validated algorithms along with your data to forecast the potential for the appearance of your crop's most notorious enemies         • Save money by spraying only when necessary       • Quickly produce the documentation needed to support your IPM decisions         • 1 year subscription       1 year subscription         3095CHP SpeeConnect Tomato Alert Package       Required Sensors: Leaf Wetness and Tem	3000	SpecConnect Initial SetUp Fee
Field Scout Subscriptions           3035A         SpecConnect FieldScout Pro 1 Year Subscription (1-3 FieldScout Products)           3035B         SpecConnect FieldScout Pro 1 Year Subscription (8 or More FieldScout Products)           3035C         SpecConnect FieldScout Pro 1 Year Subscription (8 or More FieldScout Products)           3035C         SpecConnect FieldScout Pro 1 Year Subscription (8 or More FieldScout Products)           3040         Additional Login (1 Year)           3055         API Service (One Time Charge)           3070         Alerts Function (1 Year) Up to 4 phone numbers/emails           3046         Additional WatchDog Pup Product - WiFi (1 Year)           3047         Additional WatchDog Pup Product - Cellular (1 Year)           3048         Additional WatchDog Pup Product - Cellular (1 Year)           3049         Disease and Insect Forecast Model Packages           Be proactive in your management of diseases and insects by adding forecast models to your SpecConne subscription.           • Each package uses field-tested and validated algorithms along with your data to forecast the potential for the appearance of your crop's most notorious enemies           • Save money by spraying only when necessary           • Quickly produce the documentation needed to support your IPM decisions           • 1 year subscriptions           3095TC SpecConnect Cherry Alert Package           Required Sensors: L	3010xx*	SpecConnect Pro 1-Year <b>Cellular</b> Subscription for US/Canada (Per WatchDog Produc (*xx specifies region)
3035A       SpecConnect FieldScout Pro 1 Year Subscription (1-3 FieldScout Products)         3035B       SpecConnect FieldScout Pro 1 Year Subscription (4-7 FieldScout Products)         3035C       SpecConnect FieldScout Pro 1 Year Subscription (8 or More FieldScout Products)         3040       Additional Login (1 Year)         3055       API Service (One Time Charge)         3070       Alerts Function (1 Year) Up to 4 phone numbers/emails         3055       Additional WatchDog Pup Product - WiFi (1 Year)         3040       Additional WatchDog Product - Cellular (1 Year)         3041       5-60 minute interval mean sensor values only         3045US       Additional WatchDog Pup Product - Cellular (1 Year)         3045       Additional WatchDog Pup Product - Cellular (1 Year)         3045US       Additional WatchDog Pup Product - Cellular (1 Year)         3045US       Additional WatchDog Pup Product - Cellular (1 Year)         3045US       Additional WatchDog Pup orduct - Cellular (1 Year)         3045       Disease and Insects by adding forecast models to your SpecCome subscription.         • Each package uses field-tested and validated algorithms along with your data to forecast th potential for the appearance of your crop's most notorious enemies         • Save money by spraying only when necessary       • Quickly produce the documentation needed to support your IPM decisions         • 1 year subscriptio	3030	SpecConnect Pro 1-Year WiFi Subscription (Per WatchDog Product)
3035B       SpecConnect FieldScout Pro 1 Year Subscription (4-7 FieldScout Products)         3035C       SpecConnect FieldScout Pro 1 Year Subscription (8 or More FieldScout Products)         3040       Additional Login (1 Year)         3055       API Service (One Time Charge)         3070       Alerts Function (1 Year) Up to 4 phone numbers/emails         3055       Additional WatchDog Pup Product - ViFi (1 Year)         3046       Additional WatchDog Product - Low Cellular (1 Year)         3045       Additional WatchDog Product - Cellular (1 Year)         3046       Additional WatchDog Pup Product - Cellular (1 Year)         3047       Additional WatchDog Pup Product - Cellular (1 Year)         3048       Additional WatchDog Pup Product - Cellular (1 Year)         3049       Second Insect Forecast Model Packages         Be proactive in your management of diseases and insects by adding forecast models to your SpecConnect subscription.         • Each package uses field-tested and validated algorithms along with your data to forecast the potential for the appearance of your crop's most notorious enemies         • Save money by spraying only when necessary       • Quickly produce the documentation needed to support your IPM decisions         • 1 year subscriptions       3095CH SpecConnect Tomato Alert Package         Required Sensors: Leaf Wetness and Temperature       Models Included: Tom Cast, Insect Models <td< td=""><td></td><td>FieldScout Subscriptions</td></td<>		FieldScout Subscriptions
3035C       SpecConnect FieldScout Pro 1 Year Subscription (8 or More FieldScout Products)         Additional Devices and Services         3040       Additional Login (1 Year)         3045       API Service (One Time Charge)         3070       Alerts Function (1 Year) Up to 4 phone numbers/emails         3055       Additional WatchDog Pup Product - WiFi (1 Year)         3046       Additional WatchDog Pup Orduct - Low Cellular (1 Year)         3055       Additional WatchDog Pup Product - Cellular (1 Year)         3045       Additional WatchDog Pup Product - Cellular (1 Year)         3045       Additional WatchDog Pup Product - Cellular (1 Year)         3045       Additional WatchDog Pup Product - Cellular (1 Year)         3045       Additional WatchDog Pup Product - Cellular (1 Year)         3045       Disease and Insect Sourd model Packages         Be proactive in your management of diseases and insects by adding forecast models to your SpecConnect subscription.         • Each package uses field-tested and validated algorithms along with your data to forecast the potential for the appearance of your crop's most notorious enemies         • Save money by spraying only when necessary       • Quickly produce the documentation needed to support your IPM decisions         • 1 year subscriptions       3095TC SpecConnect Tomato Alert Package         Required Sensors: Leaf Wetness and Temperature       Models In	3035A	SpecConnect FieldScout Pro 1 Year Subscription (1-3 FieldScout Products)
Additional Devices and Services         3040       Additional Login (1 Year)         3040       Additional Login (1 Year)         3045       API Service (One Time Charge)         3070       Alerts Function (1 Year) Up to 4 phone numbers/emails         3055       Additional WatchDog Pup Product - WiFi (1 Year)         3046       Additional WatchDog Product - Low Cellular (1 Year)         3045       Additional WatchDog Pup Product - Cellular (1 Year)         3045       Additional WatchDog Pup Product - Cellular (1 Year)         3046       Additional WatchDog Pup Product - Cellular (1 Year)         3047       Disease and Insect Forecast Model Packages         Be proactive in your management of diseases and insects by adding forecast models to your SpecConne subscription.         • Each package uses field-tested and validated algorithms along with your data to forecast the potential for the appearance of your crop's most notorious enemies         • Save money by spraying only when necessary       • Quickly produce the documentation needed to support your IPM decisions         • 1 year subscriptions       3095TC SpecConnect Tomato Alert Package         Required Sensors: Leaf Wetness and Temperature       Models Included: Tom Cast, Insect Models         3095ACHP Spec Connect Cherry Alert Package       Required Sensors: Leaf Wetness and Temperature         Models Included: Leaf Spot, Insect Models       3095AC	3035B	SpecConnect FieldScout Pro 1 Year Subscription (4-7 FieldScout Products)
3040       Additional Login (1 Year)         3065       API Service (One Time Charge)         3070       Alerts Function (1 Year) Up to 4 phone numbers/emails         3055       Additional WatchDog Pup Product - WiFi (1 Year)         3040       Additional WatchDog Product - Low Cellular (1 Year)         3045       Additional WatchDog Pup Product - Cellular (1 Year)         3045       Additional WatchDog Pup Product - Cellular (1 Year)         3045       Additional WatchDog Pup Product - Cellular (1 Year)         3046       Mittional WatchDog Pup Product - Cellular (1 Year)         3047       Disease and Insect Forecast Model Packages         Be proactive in your management of diseases and insects by adding forecast models to your SpecConnect subscription.         • Each package uses field-tested and validated algorithms along with your data to forecast the potential for the appearance of your crop's most notorious enemies         • Save money by spraying only when necessary         • Quickly produce the documentation needed to support your IPM decisions         • 1 year subscriptions         3095CT SpecConnect Tomato Alert Package         Required Sensors: Leaf Wetness and Temperature         Models Included: Tom Cast, Insect Models         3095CHP SpecConnect Ghery Alert Package         Required Sensors: Leaf Wetness and Temperature         Models Included: Apple Scab (Modified Mil	3035C	SpecConnect FieldScout Pro 1 Year Subscription (8 or More FieldScout Products)
3065       API Service (One Time Charge)         3070       Alerts Function (1 Year) Up to 4 phone numbers/emails         3055       Additional WatchDog Pup Product - WiFi (1 Year)         3046       Additional WatchDog Product - Low Cellular (1 Year)         3046       Additional WatchDog Pup Product - Cellular (1 Year)         3046       Additional WatchDog Pup Product - Cellular (1 Year)         Disease and Insect Forecast Model Packages         Be proactive in your management of diseases and insects by adding forecast models to your SpecCome subscription.         • Each package uses field-tested and validated algorithms along with your data to forecast the potential for the appearance of your crop's most notorious enemies         • Save money by spraying only when necessary       • Quickly produce the documentation needed to support your IPM decisions         • 1 year subscriptions       3095TC SpecConnect Tomato Alert Package         Required Sensors: Leaf Wetness and Temperature       Models Included: Tom Cast, Insect Models         3095APP Spec Connect Apple/Pear Alert Package       Required Sensors: Leaf Wetness and Temperature         Models Included: tag Spot, Insect Models       3095GAPS SpecConnect Grape Alert Package         Required Sensors: Leaf Wetness, Temperature and Relative Humidity       Models Included: Apple Scab (Modified Mills, Cornell, UC Davis California), Fire Blight (Maryblyt, Cougarblight), Sooty Blotch/Flyspeck, Insect Models         3095		Additional Devices and Services
3070       Alerts Function (1 Year) Up to 4 phone numbers/emails         3055       Additional WatchDog Pup Product - WiFi (1 Year)         3046       Additional WatchDog Product - Low Cellular (1 Year)         3046       15-60 minute interval mean sensor values only         3045US       Additional WatchDog Pup Product - Cellular (1 Year)         Disease and Insect Forecast Model Packages         Be proactive in your management of diseases and insects by adding forecast models to your SpecCome subscription.         •       Each package uses field-tested and validated algorithms along with your data to forecast the potential for the appearance of your crop's most notorious enemies         •       Save money by spraying only when necessary         •       Quickly produce the documentation needed to support your IPM decisions         1       year subscriptions         3095TC SpecConnect Tomato Alert Package         Required Sensors: Leaf Wetness and Temperature         Models Included: Tom Cast, Insect Models         3095APP Spec Connect Apple/Pear Alert Package         Required Sensors: Leaf Wetness and Temperature         Models Included: Apple Scab (Modified Mills, Cornell, UC Davis California), Fire Blight (Maryblyt, Cougarblight), Sooty Bloch/Flyspeck, Insect Models         3095GAP SpecConnect Grape Alert Package         Required Sensors: Leaf Wetness, Temperature and Relative Humidity         <	3040	Additional Login (1 Year)
3055       Additional WatchDog Pup Product - WiFi (1 Year)         3046       Additional WatchDog Product - Low Cellular (1 Year)         30450       Additional WatchDog Pup Product - Cellular (1 Year)         30450       Additional WatchDog Pup Product - Cellular (1 Year)         30450       Additional WatchDog Pup Product - Cellular (1 Year)         30450       Additional WatchDog Pup Product - Cellular (1 Year)         Disease and Insect Forecast Model Packages         Be proactive in your management of diseases and insects by adding forecast models to your SpecConnest subscription.         • Each package uses field-tested and validated algorithms along with your data to forecast the potential for the appearance of your crop's most notorious enemies         • Save money by spraying only when necessary       • Quickly produce the documentation needed to support your IPM decisions         • 1 year subscriptions       3095TC SpecConnect Tomato Alert Package         Required Sensors: Leaf Wetness and Temperature       Models Included: Tom Cast, Insect Models         3095CHP SpecConnect Cherry Alert Package       Required Sensors: Leaf Wetness and Temperature         Models Included: Leaf Spot, Insect Models       3095GAP SpecConnect Grape Alert Package         Required Sensors: Leaf Wetness, Temperature and Relative Humidity       Models Included: Apple Scab (Modified Mills, Cornell, UC Davis California), Fire Blight (Maryblyt, Cougarblight), Sooty Blotch/Flyspeck, Insect Models	3065	API Service (One Time Charge)
3046       Additional WatchDog Product - Low Cellular (1 Year) 15-60 minute interval mean sensor values only         3045US       Additional WatchDog Pup Product - Cellular (1 Year)         Disease and Insect Forecast Model Packages         Be proactive in your management of diseases and insects by adding forecast models to your SpecConne subscription.         • Each package uses field-tested and validated algorithms along with your data to forecast the potential for the appearance of your crop's most notorious enemies         • Save money by spraying only when necessary       • Quickly produce the documentation needed to support your IPM decisions         • 1 year subscriptions       3095TC SpecConnect Tomato Alert Package         Required Sensors: Leaf Wetness and Temperature       Models Included: Tom Cast, Insect Models         3095CHP SpecConnect Cherry Alert Package       Required Sensors: Leaf Wetness and Temperature         Models Included: Leaf Spot, Insect Models       3095APP Spec Connect Apple/Pear Alert Package         Required Sensors: Leaf Wetness and Temperature       Models Included: Apple Scab (Modified Mills, Cornell, UC Davis California), Fire Blight (Maryblyt, Cougarblight), Sooty Blotch/Flyspeck, Insect Models         3095GAP SpecConnect Grape Alert Package       Required Sensors: Leaf Wetness, Temperature and Relative Humidity         Models Included: Powdery Mildew (Thomas-Gubler), Black Rot (Spotts), Downey Mildew, Botryt Phomopsis Cane Leaf Spot, Insect Models         3095DP SpecConnect Potato Alert Package <t< td=""><td>3070</td><td>Alerts Function (1 Year) Up to 4 phone numbers/emails</td></t<>	3070	Alerts Function (1 Year) Up to 4 phone numbers/emails
3046       Additional WatchDog Product - Low Cellular (1 Year) 15-60 minute interval mean sensor values only         3045US       Additional WatchDog Pup Product - Cellular (1 Year)         Disease and Insect Forecast Model Packages         Be proactive in your management of diseases and insects by adding forecast models to your SpecConne subscription.         • Each package uses field-tested and validated algorithms along with your data to forecast the potential for the appearance of your crop's most notorious enemies         • Save money by spraying only when necessary         • Quickly produce the documentation needed to support your IPM decisions         • 1 year subscriptions         3095TC SpecConnect Tomato Alert Package         Required Sensors: Leaf Wetness and Temperature Models Included: Tom Cast, Insect Models         3095CHP SpecConnect Cherry Alert Package         Required Sensors: Leaf Wetness and Temperature Models Included: Leaf Spot, Insect Models         3095APP Spec Connect Apple/Pear Alert Package         Required Sensors: Leaf Wetness and Temperature Models Included: Apple Scab (Modified Mills, Cornell, UC Davis California), Fire Blight (Maryblyt, Cougarblight), Sooty Blotch/Flyspeck, Insect Models         3095GAP SpecConnect Grape Alert Package       Required Sensors: Leaf Wetness, Temperature and Relative Humidity Models Included: Powdery Mildew (Thomas-Gubler), Black Rot (Spotts), Downey Mildew, Botryt Phomopsis Cane Leaf Spot, Insect Models         3095DPD SpecConnect Potato Alert Package       Required Sensors: L	3055	Additional WatchDog Pup Product - WiFi (1 Year)
15-60 minute interval mean sensor values only         3045US       Additional WatchDog Pup Product - Cellular (1 Year)         Disease and insects Forecast Model Packages         Be proactive in your management of diseases and insects by adding forecast models to your SpecConne subscription.         • Each package uses field-tested and validated algorithms along with your data to forecast the potential for the appearance of your crop's most notorious enemies         • Save money by spraying only when necessary       • Quickly produce the documentation needed to support your IPM decisions         • 1 year subscriptions       3095TC SpecConnect Tomato Alert Package         Required Sensors: Leaf Wetness and Temperature Models Included: Tom Cast, Insect Models       3095CHP SpecConnect Cherry Alert Package         Required Sensors: Leaf Wetness and Temperature Models Included: Leaf Spot, Insect Models       3095APP Spec Connect Apple/Pear Alert Package         Required Sensors: Leaf Wetness and Temperature Models Included: Apple Scab (Modified Mills, Cornell, UC Davis California), Fire Blight (Maryblyt, Cougarblight), Sooty Blotch/Flyspeck, Insect Models         3095GAP SpecConnect Grape Alert Package       Required Sensors: Leaf Wetness, Temperature and Relative Humidity         Models Included: Powdery Mildew (Thomas-Gubler), Black Rot (Spotts), Downey Mildew, Botryt Phomopsis Cane Leaf Spot, Insect Models         3095GAP SpecConnect Potato Alert Package       Required Sensors: Leaf Wetness and Temperature Models Included: Powdery Mildew (Thomas-Gubler), Black Rot (Spotts), Downey Mildew, B	2016	
Disease and Insect Forecast Model Packages Be proactive in your management of diseases and insects by adding forecast models to your SpecConne subscription. • Each package uses field-tested and validated algorithms along with your data to forecast the potential for the appearance of your crop's most notorious enemies • Save money by spraying only when necessary • Quickly produce the documentation needed to support your IPM decisions • 1 year subscriptions 3095TC SpecConnect Tomato Alert Package Required Sensors: Leaf Wetness and Temperature Models Included: Tom Cast, Insect Models 3095CHP SpecConnect Cherry Alert Package Required Sensors: Leaf Wetness and Temperature Models Included: Leaf Spot, Insect Models 3095APP Spec Connect Apple/Pear Alert Package Required Sensors: Leaf Wetness and Temperature Models Included: Apple Scab (Modified Mills, Cornell, UC Davis California), Fire Blight (Maryblyt, Cougarblight), Sooty Blotch/Flyspeck, Insect Models 3095GAP Spec Connect Grape Alert Package Required Sensors: Leaf Wetness, Temperature and Relative Humidity Models Included: Powdery Mildew (Thomas-Gubler), Black Rot (Spotts), Downey Mildew, Botryt Phomopsis Cane Leaf Spot, Insect Models) 3095POP Spec Connect Package Required Sensors: Leaf Wetness and Temperature Models Included: Powdery Mildew (Thomas-Gubler), Black Rot (Spotts), Downey Mildew, Botryt Phomopsis Cane Leaf Spot, Insect Models) 3095POP SpecConnect Pato Alert Package Required Sensors: Leaf Wetness and Temperature Models Included: Powdery Mildew (Thomas-Gubler), Black Rot (Spotts), Downey Mildew, Botryt Phomopsis Cane Leaf Spot, Insect Models) 3095POP SpecConnect Pato Alert Package Required Sensors: Leaf Wetness and Temperature Models Included: Early Blight, Late Blight (BliteCast), Insect Models 3095TUP Spec Connect Turf Alert Package	3040	-
Be proactive in your management of diseases and insects by adding forecast models to your SpecConne subscription. • Each package uses field-tested and validated algorithms along with your data to forecast the potential for the appearance of your crop's most notorious enemies • Save money by spraying only when necessary • Quickly produce the documentation needed to support your IPM decisions • 1 year subscriptions 3095TC SpecConnect Tomato Alert Package Required Sensors: Leaf Wetness and Temperature Models Included: Tom Cast, Insect Models 3095CHP SpecConnect Cherry Alert Package Required Sensors: Leaf Wetness and Temperature Models Included: Leaf Spot, Insect Models 3095APP Spec Connect Apple/Pear Alert Package Required Sensors: Leaf Wetness and Temperature Models Included: Apple Scab (Modified Mills, Cornell, UC Davis California), Fire Blight (Maryblyt, Cougarblight), Sooty Blotch/Flyspeck, Insect Models 3095GAP Spec Connect Grape Alert Package Required Sensors: Leaf Wetness, Temperature and Relative Humidity Models Included: Powdery Mildew (Thomas-Gubler), Black Rot (Spotts), Downey Mildew, Botryt Phomopsis Cane Leaf Spot, Insect Models 3095DP Spec Connect Potato Alert Package Required Sensors: Leaf Wetness and Temperature Models Included: Powdery Mildew (Thomas-Gubler), Black Rot (Spotts), Downey Mildew, Botryt Phomopsis Cane Leaf Spot, Insect Models 3095DP Spec Connect Potato Alert Package Required Sensors: Leaf Wetness and Temperature Models Included: Early Blight, Late Blight (BliteCast), Insect Models 3095TUP Spec Connect Totato Alert Package	3045US	- · · · · ·
Required Sensors: Leaf Wetness and Temperature Models Included: Tom Cast, Insect Models 3095CHP SpecConnect Cherry Alert Package Required Sensors: Leaf Wetness and Temperature Models Included: Leaf Spot, Insect Models 3095APP Spec Connect Apple/Pear Alert Package Required Sensors: Leaf Wetness and Temperature Models Included: Apple Scab (Modified Mills, Cornell, UC Davis California), Fire Blight (Maryblyt, Cougarblight), Sooty Blotch/Flyspeck, Insect Models 3095GAP SpecConnect Grape Alert Package Required Sensors: Leaf Wetness, Temperature and Relative Humidity Models Included: Powdery Mildew (Thomas-Gubler), Black Rot (Spotts), Downey Mildew, Botryt Phomopsis Cane Leaf Spot, Insect Models) 3095POP SpecConnect Potato Alert Package Required Sensors: Leaf Wetness and Temperature Models Included: Powdery Mildew (Thomas-Gubler), Black Rot (Spotts), Downey Mildew, Botryt Phomopsis Cane Leaf Spot, Insect Models) 3095POP SpecConnect Potato Alert Package Required Sensors: Leaf Wetness and Temperature Models Included: Early Blight, Late Blight (BliteCast), Insect Models 3095TUP Spec Connect Turf Alert Package	poten • Save m	tial for the appearance of your crop's most notorious enemies noney by spraying only when necessary
Models Included: Tom Cast, Insect Models 3095CHP SpecConnect Cherry Alert Package Required Sensors: Leaf Wetness and Temperature Models Included: Leaf Spot, Insect Models 3095APP Spec Connect Apple/Pear Alert Package Required Sensors: Leaf Wetness and Temperature Models Included: Apple Scab (Modified Mills, Cornell, UC Davis California), Fire Blight (Maryblyt, Cougarblight), Sooty Blotch/Flyspeck, Insect Models 3095GAP SpecConnect Grape Alert Package Required Sensors: Leaf Wetness, Temperature and Relative Humidity Models Included: Powdery Mildew (Thomas-Gubler), Black Rot (Spotts), Downey Mildew, Botryt Phomopsis Cane Leaf Spot, Insect Models) 3095POP SpecConnect Potato Alert Package Required Sensors: Leaf Wetness and Temperature Models Included: Early Blight, Late Blight (BliteCast), Insect Models 3095TUP Spec Connect Turf Alert Package	poten • Save m • Quickl	tial for the appearance of your crop's most notorious enemies noney by spraying only when necessary y produce the documentation needed to support your IPM decisions
3095CHP SpecConnect Cherry Alert Package Required Sensors: Leaf Wetness and Temperature Models Included: Leaf Spot, Insect Models 3095APP Spec Connect Apple/Pear Alert Package Required Sensors: Leaf Wetness and Temperature Models Included: Apple Scab (Modified Mills, Cornell, UC Davis California), Fire Blight (Maryblyt, Cougarblight), Sooty Blotch/Flyspeck, Insect Models 3095GAP SpecConnect Grape Alert Package Required Sensors: Leaf Wetness, Temperature and Relative Humidity Models Included: Powdery Mildew (Thomas-Gubler), Black Rot (Spotts), Downey Mildew, Botryt Phomopsis Cane Leaf Spot, Insect Models) 3095POP SpecConnect Potato Alert Package Required Sensors: Leaf Wetness and Temperature Models Included: Early Blight, Late Blight (BliteCast), Insect Models 3095TUP Spec Connect Turf Alert Package	poten • Save m • Quickl • 1 year	tial for the appearance of your crop's most notorious enemies noney by spraying only when necessary y produce the documentation needed to support your IPM decisions subscriptions
Required Sensors: Leaf Wetness and Temperature         Models Included: Leaf Spot, Insect Models         3095APP Spec Connect Apple/Pear Alert Package         Required Sensors: Leaf Wetness and Temperature         Models Included: Apple Scab (Modified Mills, Cornell, UC Davis California), Fire Blight (Maryblyt, Cougarblight), Sooty Blotch/Flyspeck, Insect Models         3095GAP SpecConnect Grape Alert Package         Required Sensors: Leaf Wetness, Temperature and Relative Humidity         Models Included: Powdery Mildew (Thomas-Gubler), Black Rot (Spotts), Downey Mildew, Botryt         Phomopsis Cane Leaf Spot, Insect Models         3095POP SpecConnect Potato Alert Package         Required Sensors: Leaf Wetness and Temperature         Models Included: Powdery Mildew (Thomas-Gubler), Black Rot (Spotts), Downey Mildew, Botryt         Phomopsis Cane Leaf Spot, Insect Models         3095POP SpecConnect Potato Alert Package         Required Sensors: Leaf Wetness and Temperature         Models Included: Early Blight, Late Blight (BliteCast), Insect Models         3095TUP Spec Connect Turf Alert Package	poten • Save m • Quickl • 1 year 3095TC Sp Required S	tial for the appearance of your crop's most notorious enemies noney by spraying only when necessary y produce the documentation needed to support your IPM decisions subscriptions pecConnect Tomato Alert Package tensors: Leaf Wetness and Temperature
Models Included: Leaf Spot, Insect Models 3095APP Spec Connect Apple/Pear Alert Package Required Sensors: Leaf Wetness and Temperature Models Included: Apple Scab (Modified Mills, Cornell, UC Davis California), Fire Blight (Maryblyt, Cougarblight), Sooty Blotch/Flyspeck, Insect Models 3095GAP SpecConnect Grape Alert Package Required Sensors: Leaf Wetness, Temperature and Relative Humidity Models Included: Powdery Mildew (Thomas-Gubler), Black Rot (Spotts), Downey Mildew, Botryt Phomopsis Cane Leaf Spot, Insect Models) 3095POP SpecConnect Potato Alert Package Required Sensors: Leaf Wetness and Temperature Models Included: Early Blight, Late Blight (BliteCast), Insect Models 3095TUP Spec Connect Turf Alert Package	poten · Save m · Quickl · 1 year <b>3095TC Sp</b> <b>Required S</b> <b>Models Inc</b>	tial for the appearance of your crop's most notorious enemies noney by spraying only when necessary y produce the documentation needed to support your IPM decisions subscriptions <b>DecConnect Tomato Alert Package</b> <b>Tensors:</b> Leaf Wetness and Temperature <b>Juded:</b> Tom Cast, Insect Models
<ul> <li>Required Sensors: Leaf Wetness and Temperature</li> <li>Models Included: Apple Scab (Modified Mills, Cornell, UC Davis California), Fire Blight (Maryblyt, Cougarblight), Sooty Blotch/Flyspeck, Insect Models</li> <li>3095GAP SpecConnect Grape Alert Package</li> <li>Required Sensors: Leaf Wetness, Temperature and Relative Humidity</li> <li>Models Included: Powdery Mildew (Thomas-Gubler), Black Rot (Spotts), Downey Mildew, Botryt Phomopsis Cane Leaf Spot, Insect Models)</li> <li>3095POP SpecConnect Potato Alert Package</li> <li>Required Sensors: Leaf Wetness and Temperature</li> <li>Models Included: Early Blight, Late Blight (BliteCast), Insect Models</li> <li>3095TUP Spec Connect Turf Alert Package</li> </ul>	poten Save m Quickl 1 year 3095TC Sp Required S Models Inc 3095CHP	tial for the appearance of your crop's most notorious enemies noney by spraying only when necessary y produce the documentation needed to support your IPM decisions subscriptions pecConnect Tomato Alert Package ensors: Leaf Wetness and Temperature luded: Tom Cast, Insect Models SpecConnect Cherry Alert Package
<ul> <li>Models Included: Apple Scab (Modified Mills, Cornell, UC Davis California), Fire Blight (Maryblyt, Cougarblight), Sooty Blotch/Flyspeck, Insect Models</li> <li>3095GAP SpecConnect Grape Alert Package</li> <li>Required Sensors: Leaf Wetness, Temperature and Relative Humidity</li> <li>Models Included: Powdery Mildew (Thomas-Gubler), Black Rot (Spotts), Downey Mildew, Botryt Phomopsis Cane Leaf Spot, Insect Models)</li> <li>3095POP SpecConnect Potato Alert Package</li> <li>Required Sensors: Leaf Wetness and Temperature</li> <li>Models Included: Early Blight, Late Blight (BliteCast), Insect Models</li> <li>3095TUP Spec Connect Turf Alert Package</li> </ul>	poten Save m Quickl 1 year 3095TC Sp Required S Models Inc 3095CHP Required S	tial for the appearance of your crop's most notorious enemies noney by spraying only when necessary y produce the documentation needed to support your IPM decisions subscriptions pecConnect Tomato Alert Package tensors: Leaf Wetness and Temperature luded: Tom Cast, Insect Models SpecConnect Cherry Alert Package tensors: Leaf Wetness and Temperature
Cougarblight), Sooty Blotch/Flyspeck, Insect Models <b>3095GAP SpecConnect Grape Alert Package</b> <b>Required Sensors:</b> Leaf Wetness, Temperature and Relative Humidity <b>Models Included:</b> Powdery Mildew (Thomas-Gubler), Black Rot (Spotts), Downey Mildew, Botryt Phomopsis Cane Leaf Spot, Insect Models) <b>3095POP SpecConnect Potato Alert Package</b> <b>Required Sensors:</b> Leaf Wetness and Temperature <b>Models Included:</b> Early Blight, Late Blight (BliteCast), Insect Models <b>3095TUP Spec Connect Turf Alert Package</b>	poten Save m Quickl 1 year 3095TC Sp Required S Models Inc 3095CHP Required S Models Inc	tial for the appearance of your crop's most notorious enemies noney by spraying only when necessary y produce the documentation needed to support your IPM decisions subscriptions <b>DecConnect Tomato Alert Package</b> <b>Tensors:</b> Leaf Wetness and Temperature <b>Iuded:</b> Tom Cast, Insect Models <b>SpecConnect Cherry Alert Package</b> <b>Tensors:</b> Leaf Wetness and Temperature <b>Iuded:</b> Leaf Spot, Insect Models
<ul> <li>3095GAP SpecConnect Grape Alert Package</li> <li>Required Sensors: Leaf Wetness, Temperature and Relative Humidity</li> <li>Models Included: Powdery Mildew (Thomas-Gubler), Black Rot (Spotts), Downey Mildew, Botryt</li> <li>Phomopsis Cane Leaf Spot, Insect Models)</li> <li>3095POP SpecConnect Potato Alert Package</li> <li>Required Sensors: Leaf Wetness and Temperature</li> <li>Models Included: Early Blight, Late Blight (BliteCast), Insect Models</li> <li>3095TUP Spec Connect Turf Alert Package</li> </ul>	poten Save m Quickl 1 year 3095TC Sp Required S Models Inc 3095CHP Required S Models Inc 3095APP S	tial for the appearance of your crop's most notorious enemies noney by spraying only when necessary y produce the documentation needed to support your IPM decisions subscriptions pecConnect Tomato Alert Package ensors: Leaf Wetness and Temperature luded: Tom Cast, Insect Models SpecConnect Cherry Alert Package ensors: Leaf Wetness and Temperature luded: Leaf Spot, Insect Models Spec Connect Apple/Pear Alert Package ensors: Leaf Wetness and Temperature
Required Sensors: Leaf Wetness, Temperature and Relative Humidity Models Included: Powdery Mildew (Thomas-Gubler), Black Rot (Spotts), Downey Mildew, Botryt Phomopsis Cane Leaf Spot, Insect Models) 3095POP SpecConnect Potato Alert Package Required Sensors: Leaf Wetness and Temperature Models Included: Early Blight, Late Blight (BliteCast), Insect Models 3095TUP Spec Connect Turf Alert Package	poten Save m Quickl 1 year 3095TC Sp Required S Models Inc 3095CHP Required S Models Inc 3095APP S Required S Models Inc	tial for the appearance of your crop's most notorious enemies noney by spraying only when necessary y produce the documentation needed to support your IPM decisions subscriptions pecConnect Tomato Alert Package ensors: Leaf Wetness and Temperature luded: Tom Cast, Insect Models SpecConnect Cherry Alert Package ensors: Leaf Wetness and Temperature luded: Leaf Spot, Insect Models Spec Connect Apple/Pear Alert Package ensors: Leaf Wetness and Temperature luded: Leaf Spot, Insect Models Spec Connect Apple/Pear Alert Package ensors: Leaf Wetness and Temperature luded: Apple Scab (Modified Mills, Cornell, UC Davis California), Fire Blight (Maryblyt,
Phomopsis Cane Leaf Spot, Insect Models) 3095POP SpecConnect Potato Alert Package Required Sensors: Leaf Wetness and Temperature Models Included: Early Blight, Late Blight (BliteCast), Insect Models 3095TUP Spec Connect Turf Alert Package	poten Save m Quickl 1 year 3095TC Sp Required S Models Inc 3095CHP Required S Models Inc 3095APP S Required S Models Inc Cougarblig	tial for the appearance of your crop's most notorious enemies noney by spraying only when necessary y produce the documentation needed to support your IPM decisions subscriptions <b>DecConnect Tomato Alert Package</b> <b>Tensors:</b> Leaf Wetness and Temperature <b>Iuded:</b> Tom Cast, Insect Models <b>SpecConnect Cherry Alert Package</b> <b>Tensors:</b> Leaf Wetness and Temperature <b>Iuded:</b> Leaf Spot, Insect Models <b>Spec Connect Apple/Pear Alert Package</b> <b>Tensors:</b> Leaf Wetness and Temperature <b>Iuded:</b> Leaf Spot, Insect Models <b>Spec Connect Apple/Pear Alert Package</b> <b>Tensors:</b> Leaf Wetness and Temperature <b>Iuded:</b> Apple Scab (Modified Mills, Cornell, UC Davis California), Fire Blight (Maryblyt, ht), Sooty Blotch/Flyspeck, Insect Models
3095POP SpecConnect Potato Alert Package Required Sensors: Leaf Wetness and Temperature Models Included: Early Blight, Late Blight (BliteCast), Insect Models 3095TUP Spec Connect Turf Alert Package	poten Save m Quickl 1 year 3095TC Sp Required S Models Inc 3095CHP Required S Models Inc 3095APP S Required S Models Inc Cougarblig 3095GAP	tial for the appearance of your crop's most notorious enemies noney by spraying only when necessary y produce the documentation needed to support your IPM decisions subscriptions becConnect Tomato Alert Package tensors: Leaf Wetness and Temperature luded: Tom Cast, Insect Models SpecConnect Cherry Alert Package tensors: Leaf Wetness and Temperature luded: Leaf Spot, Insect Models Spec Connect Apple/Pear Alert Package tensors: Leaf Wetness and Temperature luded: Apple Scab (Modified Mills, Cornell, UC Davis California), Fire Blight (Maryblyt, ht), Sooty Blotch/Flyspeck, Insect Models SpecConnect Grape Alert Package
Required Sensors: Leaf Wetness and Temperature Models Included: Early Blight, Late Blight (BliteCast), Insect Models 3095TUP Spec Connect Turf Alert Package	poten Save m Quickl 1 year 3095TC Sp Required S Models Inc 3095CHP Required S Models Inc 3095APP S Required S Models Inc Cougarblig 3095GAP S Required S Models Inc	tial for the appearance of your crop's most notorious enemies noney by spraying only when necessary y produce the documentation needed to support your IPM decisions subscriptions DecConnect Tomato Alert Package ensors: Leaf Wetness and Temperature luded: Tom Cast, Insect Models SpecConnect Cherry Alert Package ensors: Leaf Wetness and Temperature luded: Leaf Spot, Insect Models Spec Connect Apple/Pear Alert Package ensors: Leaf Wetness and Temperature luded: Apple Scab (Modified Mills, Cornell, UC Davis California), Fire Blight (Maryblyt, ht), Sooty Blotch/Flyspeck, Insect Models SpecConnect Grape Alert Package ensors: Leaf Wetness, Temperature and Relative Humidity luded: Powdery Mildew (Thomas-Gubler), Black Rot (Spotts), Downey Mildew, Botrytis,
Models Included: Early Blight, Late Blight (BliteCast), Insect Models 3095TUP Spec Connect Turf Alert Package	poten Save m Quickl 1 year 3095TC Sp Required S Models Inc 3095CHP Required S Models Inc 3095APP S Models Inc Cougarblig 3095GAP S Required S Models Inc Phomopsis	tial for the appearance of your crop's most notorious enemies noney by spraying only when necessary y produce the documentation needed to support your IPM decisions subscriptions becConnect Tomato Alert Package ensors: Leaf Wetness and Temperature luded: Tom Cast, Insect Models SpecConnect Cherry Alert Package ensors: Leaf Wetness and Temperature luded: Leaf Spot, Insect Models Spec Connect Apple/Pear Alert Package ensors: Leaf Wetness and Temperature luded: Apple Scab (Modified Mills, Cornell, UC Davis California), Fire Blight (Maryblyt, ht), Sooty Blotch/Flyspeck, Insect Models SpecConnect Grape Alert Package ensors: Leaf Wetness, Temperature and Relative Humidity luded: Powdery Mildew (Thomas-Gubler), Black Rot (Spotts), Downey Mildew, Botrytis, Cane Leaf Spot, Insect Models
3095TUP Spec Connect Turf Alert Package	poten Save m Quickl 1 year 3095TC Sp Required S Models Inc 3095CHP Required S Models Inc Cougarblig 3095GAP Required S Models Inc Cougarblig 3095GAP Required S Models Inc Phomopsis 3095POP	tial for the appearance of your crop's most notorious enemies noney by spraying only when necessary y produce the documentation needed to support your IPM decisions subscriptions becConnect Tomato Alert Package ensors: Leaf Wetness and Temperature luded: Tom Cast, Insect Models SpecConnect Cherry Alert Package ensors: Leaf Wetness and Temperature luded: Leaf Spot, Insect Models Spec Connect Apple/Pear Alert Package ensors: Leaf Wetness and Temperature luded: Apple Scab (Modified Mills, Cornell, UC Davis California), Fire Blight (Maryblyt, ht), Sooty Blotch/Flyspeck, Insect Models Spec Connect Grape Alert Package ensors: Leaf Wetness, Temperature and Relative Humidity luded: Powdery Mildew (Thomas-Gubler), Black Rot (Spotts), Downey Mildew, Botrytis, Cane Leaf Spot, Insect Models) SpecConnect Potato Alert Package
	poten Save m Quickl 1 year 3095TC Sp Required S Models Inc 3095CHP Required S Models Inc Cougarblig 3095GAP Required S Required S Models Inc Cougarblig 3095GAP Required S Models Inc S Models Inc Chomopsis 3095POP Required S	tial for the appearance of your crop's most notorious enemies noney by spraying only when necessary y produce the documentation needed to support your IPM decisions subscriptions becConnect Tomato Alert Package ensors: Leaf Wetness and Temperature luded: Tom Cast, Insect Models SpecConnect Cherry Alert Package ensors: Leaf Wetness and Temperature luded: Leaf Spot, Insect Models Spec Connect Apple/Pear Alert Package ensors: Leaf Wetness and Temperature luded: Apple Scab (Modified Mills, Cornell, UC Davis California), Fire Blight (Maryblyt, ht), Sooty Blotch/Flyspeck, Insect Models Spec Connect Grape Alert Package ensors: Leaf Wetness, Temperature and Relative Humidity luded: Powdery Mildew (Thomas-Gubler), Black Rot (Spotts), Downey Mildew, Botrytis, Cane Leaf Spot, Insect Models SpecConnect Potato Alert Package ensors: Leaf Wetness and Temperature
<b>Required Sensors:</b> Air and Soil Temperature, Relative Humidity and Rain <b>Models Included:</b> Brown Patch (Schumann), Pythium (Nutter, Schein), Dollar Spot (Hall, Mills/Rockwell), Insect Models	poten Save m Quickl 1 year 3095TC Sp Required S Models Inc 3095CHP Required S Models Inc Cougarblig 3095GAP Required S Models Inc SModels INC	tial for the appearance of your crop's most notorious enemies noney by spraying only when necessary y produce the documentation needed to support your IPM decisions subscriptions becConnect Tomato Alert Package ensors: Leaf Wetness and Temperature luded: Tom Cast, Insect Models SpecConnect Cherry Alert Package ensors: Leaf Wetness and Temperature luded: Leaf Spot, Insect Models Spec Connect Apple/Pear Alert Package ensors: Leaf Wetness and Temperature luded: Apple Scab (Modified Mills, Cornell, UC Davis California), Fire Blight (Maryblyt, ht), Sooty Blotch/Flyspeck, Insect Models SpecConnect Grape Alert Package ensors: Leaf Wetness, Temperature and Relative Humidity luded: Powdery Mildew (Thomas-Gubler), Black Rot (Spotts), Downey Mildew, Botrytis, . Cane Leaf Spot, Insect Models SpecConnect Potato Alert Package ensors: Leaf Wetness and Temperature luded: Powdery Mildew (Thomas-Gubler), Black Rot (Spotts), Downey Mildew, Botrytis, . Cane Leaf Spot, Insect Models SpecConnect Potato Alert Package ensors: Leaf Wetness and Temperature luded: Early Blight, Late Blight (BliteCast), Insect Models

**Required Sensors:** Leaf Wetness and Temperature **Models Included:** Almond Alternaria Leaf Spot, Almond Anthracnose, Pecan Scab, Pistachio Panicle and Shoot Blight, Walnut Blight, Insect Models

# STATION DATA LOGGERS

Require SpecWare Pro Software and WatchDog Mobile App Download



# COLLECT MEASUREMENTS THAT MATTER TO YOU!

Spectrum's **WatchDog Station Data Loggers** are ideal when real time data and constant round the clock monitoring is not needed. This economical option is perfect to gather measurements and data that is important to you, but on your own schedule. Data can be transferred from the internal logger to a USB flash drive and processed with SpecWare Pro Software. The 3000 Series Data Loggers offer all-in-one simple setup. With Bluetooth connectivity and the free WatchDog mobile app, they are perfect for fields, orchards, vineyards and greenhouses.

#### How is Data Accessed

- **1. SpecConnect:** WiFi or Cellular Communication: Access real time data from your PC, tablet or phone. Data loggers are not wireless and require the purchase of the DataScout Modem purchase should you want to utilize SpecConnect.
- **2. Direct Connect:** Download from the station to your PC. Requires SpecWare 10 Pro.
- **3. USB Flash Drive:** Transport data from your station to your PC (flash drive not included). Requires SpecWare 10 Pro.



**ET Station Data Recorder** Monitor Evapotranspiration (ET) data to know how much water your crops are using

**INCLUDED MEASUREMENTS:** Wind Speed/Direction, Temperature, Relative Humidity, Rainfall and Solar Radiation

NEW! Model 3550 with FIVE additional sensor ports to measure soil moisture, leaf wetness and more! (see pages 18-20) 3550DR WatchDog ET Station Data Recorder

If you only need one additional sensor port, choose Model 3250 3250DR WatchDog ET Station Data Recorder

Weather Station Data Recorder Monitor weather conditions for more profitable crop and field activities

**INCLUDED MEASUREMENTS:** Wind Speed/Direction, Temperature, Relative Humidity, Rainfall

NEW! Model 3540 with SIX additional sensor ports to measure soil moisture, leaf wetness and more! (see pages 18-20) **3540DR WatchDog Station Data Recorder** If you only need two additional sensor ports, choose Model 3240 **3240DR WatchDog Station Data Recorder** 





## 3220 Rain Station Data Recorder

Monitor rainfall data for more effective irrigation scheduling and to adjust field activities to avoid soil compactions. Monitor site-specific conditions or disease and insect pressure.

**INCLUDED MEASUREMENTS:** Temperature, Relative Humidity, Rainfall

3220DR WatchDog Weather Station Data Recorder

## 3580 Sensor Station Data Recorder

Monitor the plant inputs that are important to you, perfect when multiple sensors of the same type are needed

**INCLUDED MEASUREMENTS:** None included, ideal where multiple sensors of your own choice are needed



3580DR WatchDog Sensor Station Data Recorder

16

# STATION DATA LOGGERS Requires SpecWare Software and WatchDog Mobile App Download

## 3210 Temperature/RH Station Data Recorder

Prevent frost damage and monitor site-specific conditions for insect pressure

**INCLUDED MEASUREMENTS:** Temperature, Relative Humidity

3210DR WatchDog Temp/RH Station Data Recorder





## 3230 Plant Growth Station Data Recorder

Grow high quality, profitable plants by measuring Daily Light Integral (DLI), Vapor Pressure Deficit (VPD), Day/Night Temperature Difference (DIF) and more!

**INCLUDED MEASUREMENTS:** Quantum (PAR) Light, Temperature, Relative Humidity (See Page 7 for model differences)

3230DR WatchDog Plant Growth Data Recorder 3230DRP WatchDog Plant Growth Data Recorder Pro 3230DRA WatchDog Plant Growth Data Recorder Aspirated

## 2475 Plant Growth Station

Ideal for greenhouses - computes and displays Daily Light Integral (DLI), dew point and degree days. Live display of current light and cumulative light over the day. Computes and displays average day/night temperature differences (DIF) and vapor pressure deficit (VPD).

**INCLUDED MEASUREMENTS:** Quantum (PAR) Light, Temperature, Relative Humidity, Dew Point



3686WDS WatchDog Plant Growth Mini Station

Models 2400, 2425 and 2450 Mini Stations are available at www.specmeters.com

#### **PRODUCT COMPARISON**

	3550 ET Data Recorder	3250 ET Data Recorder	3540 Weather Data Recorder	3240 Weather Data Recorder	3220 Rain Data Recorder	3580 Sensor Data Recorder	3210 Temp/RH Data Recorder	3230 Plant Growth Station	2475 Plant Growth Station	Range	Accuracy
Air Temperature	Inclu	uded	Inclu	ıded	Included	Optional	Included	Included	Included	-40°F to 257°F (-40°C to 125°C)	± 0.54°F (-40°F to 194°F)
Relative Humidity	Inclu	uded	Inclu	ıded	Included	Optional	Included	Included	Included	0 to 100%	± 2% @ 77°F (25°C)
Rainfall	Inclu	uded	Inclu	ıded	Included	Optional (external port)	Optional	Optional	Optional (external port)	0.01" (0.254mm) resolution	± 2% at <2" (5cm)/hour
Wind Speed	Inclu	uded	Inclu	ıded	Optional	Optional	Optional	Optional	NA	0, 1 to 200mph (0, 1 to 322km/h)	± 2mph (± 3km/h) ± 5%
Wind Direction	Inclu	uded	Inclu	ıded	Optional	Optional	Optional	Optional	NA	1°-359° 1° increments	±3°
Light Sensor		adiation uded		ional al port)	Optional (external port)	Optional	Optional (external port)	PAR Sensor Included	PAR Sensor Included	0 to 1500W/m <sup>2</sup> (0 to 3000µMol/m <sup>2</sup> s)	±5%
Available External Sensor Ports	5	1	6	2	2	8	2	1	1		

# **MICRO STATIONS**

**Requires SpecWare Software** 

## **1000 Series Micro Stations**

Micro Stations offer a cost-effective way to record multiple environmental conditions

- Internal sensors can include temperature and humidity (radiation shield required)
- Up to 4 external sensor ports
- Up to 8 sensor values with the Model 1650 when using two WaterScout SMEC300 Soil Moisture/EC/Temperature Sensors
- LCD displays sensor readings and battery level
- Select measurement intervals from 1 to 60 minutes
- Log 10,584 (8,064 with SMEC300) intervals (220 days at 30 minute intervals)
- Water-resistant case (radiation shield or enclosure recommended for outdoor use)
- 12-month battery life (CR2450, included)

## How is Data Accessed?

**Requires SpecWare Basic or Pro** 

- Direct Connect: Download from the station to your PC
- Data Shuttle (3679WD1): Transport data from your station to your PC (See Page 20)



#### PRODUCTS

Model	Item	Internal Sensor	External Ports	Max Number of SMEC300 Sensors
1650	3688WD1	Temperature, Relative Humidity	4	2
1525	3687WD1	Temperature	4	2
1450	3684WD1	Temperature, Relative Humidity	2	1
1425	3683WD1	Temperature	3	1
1400	3685WD1	None (External Only)	4	2
1250	3682WD1	Temperature, Relative Humidity	None	0
1225	3681WD1	Temperature	1	0
1200	3680WD1	None (External Only)	2	1
1120	3554WD1	Rainfall	None	0
1115	3635WD1	Requires External Rainfall (see website)	1	0

#### Data-Logging Rain Gauge

- High accuracy, low-maintenance tipping bucket rain collector
- Meets NWS guidelines with an 8" (20.5cm) diameter collector
- The included data logger can log up to 10,584 intervals
- Select intervals from 1 to 60 minutes [maximum 10.23" (26.0cm) per interval]
- Rain collector mounting bracket and hardware included
- Record rainfall in either metric (mm) or US (in) units
- Accuracy:  $\pm 2\%$  at < 2" (5cm) per hour •
- Requires SpecWare 10 Basic or Pro
- Includes Bird Guard to reduce maintenance

3554WD1 WatchDog 1120 Data Logging Rain Gauge



# A & B SERIES DATA LOGGERS

### CONFIGURE AND DOWNLOAD USING DIRECT CONNECT TO YOUR PC

## **A-Series** Data Loggers

- The most affordable way to track environmental conditions for analysis
- Log 4,000 to 8,000 intervals in fail-safe EEPROM data memory
- Water-resistant case (IP65 for A150 and A110, IP54 for A125 and A130); A160 is for indoor use only and must be protected from moisture
- Removable soft caps keep ports clear of debris
- Includes CR2 battery, 12-month life (except A160, which requires AC power; international adapter included)

## How is Data Accessed?

- LCD display confirms logger operation and displays last sensor reading
- Hook up A-Series Loggers to your computer with PC Connection cable
- Direct connect requires SpecWare Basic or Pro plus A-Series PC Cable (3661A)

## A-SERIES DATA LOGGERS PRODUCTS

Model	Item	Internal Sensor	Intervals	Radiation Shield
A160	3611A	Air Temperature, Relative Humidity, CO <sub>2</sub>	5,333	Indoor Use Only (No Shield Available)
A150	3612A	Air Temperature, Relative Humidity	5,333	Optional
A130	3610A	Air Temperature, External Leaf Wetness	4,000	Included
A125	3617A	Air Temperature, External Temperature	4,000	Recommended
A125	3617ARS	Air Temperature, External Temperature	4,001	Included
A110	3618A	Air Temperature	8,000	Optional
	3661A	WatchDog A-Series PC Connection Cable	USB Port (red	uired to download data)
	3663A	Radiation Shield (needed for out door use)		



## **B-Series Data Loggers**

Space efficient and inexpensive logging technology

- Ideal for shipping containers or situations where multiple areas need to be monitored
- Choose from temperature-only or temperature/humidity models
- Water resistant (IP56) stainless steel case
- Select measurement intervals from 1 to 120 minutes
- Log 2,000 to 8,000 intervals
- Integral non-replaceable battery

#### How is Data Accessed?

• Snap the B-Series Data Loggers into the Docking Station (3665K1) and connect it to your PC to see the data. (*Requires SpecWare Basic or Pro*)

#### **B-SERIES DATA LOGGERS PRODUCTS**

Model	ltem	Internal Sensor	Intervals	LCD Display					
B102	3621WD	Temperature, Relative Humidity	4,000	No					
<b>Temperature Range:</b> -4°F to 185°F (-20°C to 85°C) <b>Temperature Accuracy:</b> ±1.1°F from 5°F to 149°F ( ±0.6°C from -15°C to 65°C) <b>Humidity:</b> 0 to 100%, ±5%									
B101 8K	3620WD	Temperature	8,000	No					
•	•	40°F to 185°F (-20°C to 85°C) ⁄: ±1.1°F from 5°F to 149°F ( ±0.6°C	C from -15°C	to 65°C)					
B100 2K	3619WD	Temperature	2,000	No					
Temperature Range: -40°F to 185°F (-20°C to 85°C) Temperature Accuracy: ±1.8°F from -22°F to 158°F ( ±1°C from -30°C to 70°C)									
3655K1 WatchDog B Series Docking Station - USB Port (required to download data)									
We recor	nmend placi	ng the Data Logger in a plastic bag	prior to bury	/ing					







# WEATHER STATION COMPARISON

Item #         Mode/Sensors included         Bode/Sensors included         Bode/Senso	Woisture/EC/Temperature Sensor		
Item #         Mode/Sensors included         Bard         Statu         Bard         Statu         Constraint           3500         \$500 FT Staton         -/         -/         -// <th>oil ture Ser</th> <th><b>1</b></th> <th></th>	oil ture Ser	<b>1</b>	
Item #         Mode/Sensors included         Bard         Statu         Bard         Statu         Constraint           3500         \$500 FT Staton         -/         -/         -// <th><u>ture</u></th> <th>ible</th> <th>Radiation Shield (P=Passive or A=Aspirated)</th>	<u>ture</u>	ible	Radiation Shield (P=Passive or A=Aspirated)
Item #         Mode/Sensors included         Bard         Statu         Bard         Statu         Constraint           3500         \$500 FT Staton         -/         -/         -// <th></th> <th>Digital Sensor Compatible</th> <th>eld pira</th>		Digital Sensor Compatible	eld pira
Item #         Mode/Sensors included         Bard         Statu         Bard         Statu         Constraint           3500         \$500 FT Staton         -/         -/         -// <th>ut S erai</th> <th>L mo</th> <th>Radiation Shield ssive or A=Aspiri</th>	ut S erai	L mo	Radiation Shield ssive or A=Aspiri
Item #         Mode/Sensors included         Bard         Statu         Bard         Statu         Constraint           3500         \$500 FT Staton         -/         -/         -// <th></th> <th>or 0</th> <th>ion A</th>		or 0	ion A
Item #         Mode/Sensors included         Bard         Statu         Bard         Statu         Constraint           3500         \$500 FT Staton         -/         -/         -// <th>ters /Te</th> <th>ens</th> <th>liati /e o</th>	ters /Te	ens	liati /e o
Item #         Mode/Sensors included         Bard         Statu         Bard         Statu         Constraint           3500         \$500 FT Staton         -/         -/         -// <th>Wa e/EC</th> <th>al S</th> <th>Rac</th>	Wa e/EC	al S	Rac
Item #         Mode/Sensors Included         Bodd         StanDARD FATURES         StanDARD FATURES         StanDARD FATURES         OPTIONAL SENSORS & ACCESS         Core           0500 Series Standon         /         /         //         <	ture	Digit	, d=
Item #         Mode/Sensors included         Bore         StanDARD FATURES         StanDARD FATURES         StanDARD FATURES         OPTIONAL SENSORS & ACCESS         Core           25000         3500 FT Station         -/         -/         -//         <	lois		5
Intent in         Nodel/Sensors Included         STANDARD FEATURES         OPTIONALSENSORS & ACCES           2000 Series Station         /         /         /         /         /         /         /         /         /         /         /         /         /         /         // <t< th=""><th>≥</th><th></th><th></th></t<>	≥		
3000 Series Station         V			
3550x       3550 FT Station       ✓	ACCESSORI	DRIES	
2550x       3250 Ff Station       /			
3540x       3540 Weather Station       √ </td <td></td> <td></td> <td></td>			
3240xx       3240 Weather Station       /<		<u> </u>	P
3220x       3220 Rain Station       ✓			P P
3210x       3210 frost Station (Temp/RH)       /       /       /       /       //       //       //       0PT       0PT<		+	P
3230xx       3230 Plant Growth Station       ✓       ✓       ✓       ✓       ✓       Ø       ØPT       OPT       OPT <td></td> <td>+</td> <td>г Р</td>		+	г Р
3230xuP       3230 Plant Growth Station Pro       ✓		+	P
3230xuA       3230 Plant Growth Station Aspirated       √       √       √       √       √       √       0PT		+	P
2000 Series Mini Stations           2000 Series Mini Stations         ✓	рт Орт	-	A
3686WDS       2475 (Temp/RH/PAR + 1 Port)       ✓       ✓       ØPT       ✓       ✓       ✓       ✓       ✓       ØPT       ØPT <td>т орт</td> <td>~</td> <td></td>	т орт	~	
3684WD       2450(Temp/RH + 3 Ports)       ✓ <td< td=""><td></td><td>1</td><td></td></td<>		1	
3683WD       2425 (Temp + 3 Ports)       ✓	рт Орт	Τ	Р
365SWD       2400 (4 Ports)       ✓       ✓       OPT       ✓       ✓       ✓       OPT       ✓       OPT       OPT <th< td=""><td>т орт</td><td></td><td>Р</td></th<>	т орт		Р
334SWD2       2800 (8 Ports + OPT Rain)       ✓	рт орт		Р
Retriever & Pups Wireless Sensor Network           3550DU         3550 ET Pup Station         ✓	рт орт		
3550U       3550 LT Pup Station       √ <td>РТ ОРТ</td> <td></td> <td></td>	РТ ОРТ		
3250U       3250 ET Pup Station       ✓ <td></td> <td></td> <td></td>			
3540U       3540 Weather Pup Station       V       V       V       V       V       V       V       OPT       6       OPT		√	
3240U       3240 Weather Pup Station       \sqrt{V}       \text{V}       \text{V}      \text{V}      \text{V} <td></td> <td>_ √</td> <td></td>		_ √	
3220DU       3220 Rain Pup Station       ✓       ✓       ✓       ✓       ✓       ✓       ✓       OPT       2       OPT       OPT       ✓       ØPT       ØPT <t< td=""><td></td><td></td><td></td></t<>			
3900PC       Plant Growth Pup Station             OPT       OPT       OPT       OPT       QPT		 	
3900       Sensor Pup       Image: mark of the system of the syst		 	
3902       Repeater Pup       ✓		$\checkmark$	_
<b>Bitro Stations</b> 36855M14       Irrigation Station       Irrigation Station       Irrigation Station       Image: Instance of the station       Image: Instance of t		+ *	
3685SM14       Irrigation Station       Image: V		1	_
3684PAR1       Plant Growth Station       Image: Mark Station	4)	T	
3687WD1       1525 (Temp + 4 Ports)       ✓       ✓       ✓       ✓       OPT       OPT       4       OPT	-	+	Р
3684WD1       1450 (Temp/RH + 2 Ports)       ✓       ✓       ✓       ✓       OPT	т орт		
3683WD1       1425 (Temp + 3 Ports)       ✓       ✓       ✓       ✓       OPT       OPT <td>РТ ОРТ</td> <td></td> <td></td>	РТ ОРТ		
3685WD1       1400 (4 Ports)       ✓       ✓       ✓       ✓       ✓       OPT       OPT       4       OPT       OPT <t< td=""><td>РТ ОРТ</td><td></td><td></td></t<>	РТ ОРТ		
3682WD1       1250 (Temp/RH)       ✓       ✓       ✓       ✓       ✓       0       0       ✓       ✓       ✓         3681WD1       1225 (Temp + 1 Port)       ✓       ✓       ✓       ✓       OPT       OPT       1       OPT	рт орт		
3681WD1       1225 (Temp + 1 Port)       ✓       ✓       OPT       OPT       1       OPT       OPT<	рт орт		
3680WD1         1200 (2 Ports)         ✓         OPT         OPT         QPT         OPT			_
A-Series Loggers		<u> </u>	
	рт орт		
3611A  A16U(Temp/KH/CU2)     √       √   √       0     +CC		_	
	+CO2	+	<u> </u>
3612A         A150 (Temp/RH)         ✓         ✓         ✓         0         ✓           3610A         A130 (Leaf Wetness/Temp)         ✓         ✓         ✓         0         ✓         ✓	_ <u>_</u>	+	<u> </u>
	+	+	—
3617A         A125 (Soil/Air Temp Station)         ✓         ✓         0         ✓           3617ARS         A125 (Soil/Air Temp Station)         ✓         ✓         0         ✓		+	P
3617ARS         A125 (Soli/Air Temp Station)         V         V         0         V           3618A         A110 (Temp)         V         V         0         0         V		+	
Sprayer Station		-	
3349SSCH Sprayer Station with Console $\checkmark$ $\checkmark$ $\checkmark$ $\checkmark$ $\checkmark$ $\checkmark$ $\checkmark$ $0$			

# SpecWare Software

SpecWare 10 supports the new 3500 Model Weather Stations with a modern design

VISIT

specmeters.com/software to download SpecWare 10

NEV

#### **DOWNLOAD SPECWARE FROM OUR WEBSITE** SpecWare software can be downloaded directly from

spectware software can be downloaded directly norm spectral spectres spectres spectr

# SpecWare 10 Basic

- Easily download, analyze and produce basic reports from the weather data collected on your WatchDog Mini and Micro Stations and Data Loggers
- Gain back valuable time previously used to export data and perform calculations in spreadsheets
- Powerful analysis tools are easy to use
- Graph on-the-fly with an interactive graphing window
- Choose from 16 standard reports, including EFSA and NOAA
- SpecWare automatically assigns each WatchDog Data Logger Station to its own "logger location" directory, which is appended every time you download new data
- Find and use data easily with an open file management system all data is stored in a monthly file, simplifying data sharing and exporting
- Import data files from other applications
- Export data in tab-separated text files to import into other applications, such as Excel
- International features include handling date, time and numbers with regional formatsm and choice of Metric or US measurements
- One purchase = one activation for one installation

#### SpecWare Software One time purchase SpecWare 10 Basic

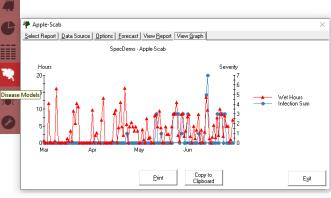
	SpecWare 10 Basic						
3654BX	SpecWare 10 Basic Sofware (USB Cable included)						
3654BXU	SpecWare 10 Basic Upgrade (USB Cable not included)						
3654BXX SpecWare 10 Basic Extra User License (USB Cable include							
3661U USB to 3.5mm Stereo Plug Adapter							
	SpecWare 10 Pro						
3654PX	SpecWare 10 Pro Sofware						
3654PXU	SpecWare 10 Pro Upgrade						
3654PXX	SpecWare 10 Pro Extra User License						
	Disease and Insect Forecast Model Packages						
3656AP	SpecWare Apple/Pear Alert Package						
3656CH	SpecWare Cherry Alert Package						
3656GA	SpecWare Grape Alert Package						
3656PO	SpecWare Potato Alert Package						
3656TO	SpecWare Tomato Alert Package						
3656TU	SpecWare Turf Alert Package						

## SpecWare 10 Pro

- Every SpecWare 10 Basic feature, PLUS...
- Support for the WatchDog 3000 Series Stations, including the NEW 3500 Models and those that are part of a Retriever and Pups network, gathering data via USB thumb drive or direct connection
- Build, customize and save your most important reports
- Run evapotranspiration (ET) reports to effectively manage water use
- Add optional insect and disease models to forecast pest pressures and reduce pesticide costs; produce reports with graphs for each pest

#### Reports

geleernepor	Dara pr		2ptions	Folecast	View <u>R</u> ep							
		Te	emperat	ure		Degree	Solar	RH	Rain-	Wi	nd	
Date	Mean	High	Time	Low	Time	Days	Rad	Mean	Fall	Speed	Gust	
04/14	43.4	54.8	12:20	a 38.4	09:05p	0.4	191.0	74	0.00	12.9	29.0	
04/15	41.0	45.9	02:05	35.0	05:50a	0.0	99.3	77	0.46	17.2	39.0	
04/16	39.4	44.0	08:054	a 33.5	03:05p	0.0	39.7	95	0.11	5.6	20.0	
04/17	41.8	53.5	03:50	33.2	05:05a	0.4	299.6	68	0.00	6.0	24.0	
04/18	35.1	42.6	12:054	a 31.5	07:05a	0.0	129.5	92	0.49	7.9	18.0	
04/19	34.4	37.0	07:50a	a 32.7	12:35a	0.0	22.5	95	0.68	13.6	38.0	
04/20	36.4	42.5	01:50	30.3	11:35p	0.0	84.7	91	0.14	4.9	16.0	
04/21	39.8	53.0	02:50	25.9	06:05a	0.2	253.1	71	0.05	3.8	20.0	
04/22	40.6	43.1	11:50	38.9	11:50a	0.0	27.9	98	0.38	8.7	26.0	
04/23	50.4	59.5	12:35	43.0	12:35a	2.8	255.9	81	0.01	6.9	29.0	
04/24	50.1	59.6	03:05	42.1	06:05a	2.4	237.1	70	0.00	3.6	13.0	
04/25	50.1	58.3	03:20	42.2	05:35a	2.2	130.5	70	0.06	6.7	24.0	
04/26	55.4	65.1	02:20	47.7	04:35a	5.3	135.0	87	0.50	14.5	38.0	
04/27	47.5	51.5	04:05	41.5	11:50p	0.2	75.0	86	0.16	2.3	11.0	
04/28	41.3	43.0	06:20	39.6	09:20a	0.0	109.0	86	0.04	6.2	20.0	





# **SPRAYER STATION**



Don't let misapplication of herbicides cost you. Let our

sprayer station with ultrasonic anemometer help you put pesticides where they belong and nowhere else.

Pesticide drift is increasingly important to commercial applicators. Accurate data helps pesticide applicators make important decisions regarding weather conditions that affect safety, drift and proper application. With the WatchDog Sprayer Station you can provide evidence of suitable conditions for pesticide application by logging your data. Mount the station directly on your equipment to monitor and log weather conditions on-the-go.

# All-in-One Weather Station Measures:

- Wind Speed/Direction & Chill
- Air Temperature
- Barometric Pressure
- Humidity
- Dew Point
- Computes True Wind Speed

## **Additional Information**

- Continuously log your weather parameters at a user-selectable rate or hit the snapshot button to capture current conditions at a specific moment
- Station uses an internal compass and GPS to adjust the wind sensor values by subtracting the vehicle speed and direction to compute the true values
- Handles adverse conditions with a UV-stabilized, compact housing that is fully waterproof and resistant to chemicals

# **Sprayer Station**

#### 3349SSCH WatchDog Sprayer Station with Console

- Buy as a package and save!
- See data on the display and/or download directly from console
- Requires SpecWare Mobile for WatchDog Sprayer Station

#### 3349SSH WatchDog Sprayer Station

- Includes sensor unit with magnetic base, 21' (7m) cable with vehicle power and 9-pin serial connectors
- Integrates with Raven & AGCO controllers

#### 3349CN WatchDog Sprayer Station Console

- Includes console with built-in data logger, USB-to-3.5mm stereo cable
- Download software directly from specmeters.com/software

#### 3349H Replacement Humidity Sensor

3661U9 USB to 9-PinSerial Adapter

# **CHOOSE YOUR CONSOLE**



WatchDog Sprayer Station Console



Raven Viper 4, ViperPro or Envizio Pro (not available through Spectrum)



AGCO Accu Terminal (not available through Spectrum) 2.75 in (7 cm)



2.75 in (33 cm)

WatchDog Sprayer Station

#### PRODUCT SPECIFICATIONS

Wind Resolution	
Direction:	1°
Speed:	0.1mph (0.2km/hr)
Wind Speed Range	0 to 90mph (0 to 145km/hr)
Wind Speed Accuracy	
<12mph (19km/h):	±1.1mph (1.7km/hr) or ±10%
>12mph (19km/h):	±2.3mph (3.7km/hr) or ±5%
Wind Direction Accuracy	
4 to 11mph (6 to 18km/h):	±5°
>12mph (19km/h):	±2°
Wind Accuracy Temperature Range	32°F to 131°F (0°C to 55°C)
Operating Temperature	-13°F to 131°F (-25°C to 55°C)
Temperature Accuracy	$\pm 2^{\circ}$ F ( $\pm 1.1^{\circ}$ C) with wind above 4.6mph (7.4km/hr)
Relative Humidity Range	10% to 95%
Relative Humidity Accuracy	±5% with wind above 4.6mph (7.4km/hr)
Barometric Pressure Range	24in-Hg to 33 in-Hg (800hPa to 1100hPa)
Barometric Pressure Accuracy	±0.029in-Hg (±1hPa)
Power Supply Voltage	9-40VDC, Current: <90 mA@12VDC

# WATCHDOG PORTABLE WIND SENSOR





Measure and Record
<u>WIND SPEED & DIRECTION</u>

when spraying pesticides

**MEASURES** 

Wind Speed Wind Direction App Displays Local Weather Readings: Temperature Humidity Barometer DeltaT

#### **PRODUCT SPECIFICATIONS**

WIND SPEED							
Range	1-25m/s (2.24mph - 56mph)						
Accuracy	±0.3m/s @ 10m/s (0.67mph @ 22.40mph)						
WIND DIRECTION							
Range/Accuracy	0° to 359°; ±1°						
ANEMOMETER DIMENSIONS							
Diameter/Height	1.69" (43mm); 1.85" (47mm)						
Weight	2.8oz (78g)						
Height with Phone Mount	5.6" (144mm)						
Width with Phone Mount	3.43" to 5.28" (87mm to 134mm)						
Phone Width Capacity	2.28" to 4.13" (58mm to 105mm)						
Weight with Phone Mount	5.4oz (152g)						
MISCELLANEOUS							
Sensors	4 Ultrasonic Transducers						
Compatibility	WatchDog Wind App (Free in Google Play Store and Apple App Store)						
Power	Rechargeable Battery, Qi Wireless Charger Included						
Battery Run Time	150 Hours of Active Use						
IP Code	IPX8						

## **FEATURES & BENEFITS**

- Ultrasonic bluetooth wind sensor
- NO moving parts
  - Immediate and precise measurements
  - Portable design for spot measurements
  - Make better pesticide application decisions
- Record data to create a permanent spray record
  - Email records directly from the app
  - Choose a specific day or date range
- Avoid negative impact from drift
  - Improve pesticide coverage on targeted area
  - Ensure the safety of surrounding people, crops, livestock, wildlife and plants
  - Address legal issues with accurate, time stamped weather data
- Demonstrate good stewardship
- Includes WatchDog Portable Wind Sensor, mounting bracket, wireless charger, charging stabilizer and wall plug

#### 3348P - WatchDog Portable Wind Sensor

2			
(	2022-11-30 12:21:45 CS	Т	
	Lat: 41.739446	Long: -88.227856	
	Wind Speed: 3.1 mph	Direction: 0° N	
	Temperature: 28 °F	Humidity: 58%	
	Barometer: 30.09 in Hg	DeltaT: 3.9 °F	
	Battery: 40%		
2			

**Record Log** 

# USE THE FREE APP!

- Scan to download the WatchDog Wind app from your app store
- Follow the prompts to calibrate the compass on your phone
- Once calibrated, complete set up instructions and start recording data
- Email records directly from the app



# **FULL SPECTRUM PAR LIGHT**



# Consistent Plant Quality Starts With Light Why Measure Light?

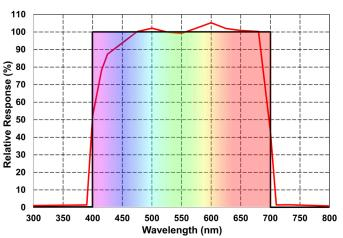
Improve growth and quality of your plants. Shade cloths and hanging baskets reduce plant light more than you know!

Position sensors throughout your greenhouse to compare light levels and the effect those changes have on plant quality. You can also use multiple sensors simultaneously to compare light levels and the impact on turf health, quality and aesthetics.

## Full Spectrum Quantum PAR Light Sensor

The full spectrum sensor can accurately measure light intensity across the full PAR spectrum – including from LED lights

- Integrates multiple optical detector elements to accurately measure light across the entire PAR spectrum, from all light sources including narrowband LED
- Perfect for all artificial light installations, as well as locations supplementing natural light with LEDs
- Use with the WatchDog 2000 and 3000 Series Weather Stations, Pups, and the External Light Sensor Meter (Page 26)



#### 3668A LightScout Full Spectrum Quantum (PAR) Light Sensor

## **Quantum PAR/DLI Light Meter**

Grow healthier, greener plants by measuring their precise light intake

#### Provides accurate PAR light readings from ANY light source

- Full sun to full shade indoors or outdoors
- Artificial light sources (LED, High Pressure Sodium, Metal Halide, Fluorescent, Halogen, etc)

#### Three modes of operation:

- Instant spot measurement mode for PAR light readings
- Scan mode for quickly averaging PAR over an area
- DLI mode shows Daily Light Intergral on the LCD (no computer needed)

Integral mounting plate for stand, stake, lanyard hanger hole and magnet mounts 1/4" - 20" threaded hole for mounting on camera tripods and stands Includes sensor cover and soft-sided case

#### 3415A LightScout Quantum PAR/DLI Light Meter



GENERALIZED PLANT RESPONSES TO DIFFERENT LIGHT LEVELS

Relative Light	DLI* - Daily	Light Intensity**	Generalized Plant
Level	Light Integral	at Noon	Growth Response
Very Low	2 to 5	100 to 200	Poor Quality
Low	5 to 10	200 to 400	Minimum Acceptable
Medium	10 to 20	400 to 800	Good Quality
High	20 to 30	800 to 1,200	Excellent Quality
Very High	30 to 60	1,200 to 2,000	Excellent Quality

Moles ' Micromoles (µmol/m²•s)

Note: It is not possible to make a direct conversion between an instantaneous light measurement and the Daily Light Integral. Also, temperature is a key factor in plant quality and growth. Source: Hamrick, Debbie, ed. Ball Red Book, Batavia, IL: Ball Publishing, 2003

24

# **LIGHT METERS**

# **DLI 100 Light Meter**

Light is one of the most important factors in plant and turf quality. The best way to quantify light for growing plants is to measure photosynthetically active radiation (PAR) light between 400 and 700 the range that promotes photosynthesis. The daily light integral (DLI) measures the total amount of PAR within a 24-hour period.

For best results, place one meter in the sun, one in partial shade and one in full shade

- Affordable & simple, one button operation
- Meter runs for 24 hours to calculate DLI
- Real-time intensity levels are shown in μmol·m<sup>-2</sup>·s<sup>-1</sup> every 4 seconds daily
- Battery included
- Greenhouse and Turf models available

3405G3 LightScout DLI 100 Light Meter (Greenhouse, Set of 3)

3405G LightScout DLI 100 Light Meter (Greenhouse, 1 Unit)

3405T3 LightScout DLI 100 Light Meter (Turf, Set of 3)

3405T LightScout DLI 100 Light Meter (Turf, 1 Unit)

## Quantum/PAR Meters

Measure the light used for plant growth PAR is a more valuable measurement than foot-candles, as it measures only the light used by plants for photosynthesis.

- Measures photosynthetically active radiation (PAR) from 400 to 700 nm; Range of 0 to 2,000 µmol·m-<sup>2</sup>·s<sup>-1</sup>
- Available in a variety of configurations for your convenience

#### 3415F LightScout Quantum Meter

3415FSE LightScout Dual Solar/Electric Quantum Meter

3415SXSE LightScout Dual Solar/Electric Quantum Meter (External Sensor)

3415FQF LightScout Quantum and Foot-Candle Meter 7500 Soft-Sided Carrying Case

## **External Light Sensor Reader**

- Plug in a sensor, choose it on the LCD and measure UV, Quantum Light, or Solar Radiation
- Reads any of Spectrum's external light sensors

3415FX LightScout External Light Sensor Reader (Compatible light sensors sold separately) 3668A LightScout Full Spectrum PAR Sensor 3668S LightScout Quantum PAR Light Sensor 3668S6 LightScout Quantum Light 6 Sensor Bar 366813 LightScout Quantum Light 3 Sensor Bar 3670I LightScout Silicon Pyranometer Sensor (Solar Radiation)

3676I LightScout UV Sensor

### **Red/Far-Red Meter**

Red/Far-Red light ratio helps plants determine proximity to each other, affecting how tall or full they grow

- Cost-effective Red/Far-Red measurement
- Displays the Red/Far-Red ratio on the LCD screen
- Press a button to display 660nm and 730nm readings
- Includes soft-sided case • (also available separately as Item 7500)

#### 3412 LightScout Red/Far-Red Meter

#### **UV Meter**

083

LIGHTSCOUT

ANTUM LIGHT METER

Handheld meter monitors critical UV radiation (250-400 nm)

- Determine UV filtering capacity of greenhouse shades and glass barriers
- Range is 0 to 200.0 μmol·m<sup>-2</sup>·s<sup>-1</sup> (full sunlight)

#### 3414F LightScout UV Meter 7500 Soft-Sided Carrying Case

## Foot-Candle Meter

- Displays immediate light level in units of foot-candles
- An affordable light measurement solution, with precision photodiode with cosine correction

3413F LightScout Foot-Candle Meter 7500 Soft-Sided Carrying Case





READ

UGHTSCOUT

RED/FAR RED

UGHTSCOUT

ULTRAVIOLET (UV) METER



# SPAD CHLOROPHYLL METER

# **SPAD METER**

Research supports the correlation between SPAD measurements and the nitrogen in the plant. Support and defend the health of your plants.

#### SPAD 502 Plus Chlorophyll Meter (2900P) Quantifies the health of your crops

• Instantly measures chlorophyll content or "greenness" of your plants on a scale of -9.9 to 199

- Non-invasive, non-destructive measurement
- Trend graph stores and displays up to 30 measurements
- Water resistant design (IPX4)
- Compare in-field SPAD readings to university guidelines
- Research shows a strong correlation between SPAD measurements and leaf Nitrogen content
- Available with or without a built-in data logger
- Includes hard carrying case and batteries

# SPAD Data-Logging Model (2900PDL)

All the features of the 2900P PLUS:

- Connects to any GPS receiver that has a serial output option\*
- Equipped with internal data logger and RS-232 port
- Records 4,096 measurements (1,488 with added GPS/DGPS option)
- Configure and download meter with FieldScout software (included)\*\*

\*GPS interface requires two cables. The GPS/DGPS cable (Item 2950CV5) is available from Spectrum. A PC serial interface cable supplied by the manufacturer of the GPS receiver is also required.

\*\* PC cable connects to a computer USB port. See our website for other cable connection options. Georeferenced data can be uploaded to SpecConnect for mapping.

#### 2900P Minolta SPAD 502 Plus Chlorophyll Meter Basic version, no Data Logger

#### 2900PDL Minolta SPAD 502DL Plus Chlorophyll Meter with RS-232 Data Port and Built-In Data Logger (includes software and USB PC cable)

#### 2950CV5 GPS/DGPS Cable



#### **PRODUCT SPECIFICATIONS**

Optical Density Difference at two wavelengths: 650nm and 940nm Measurement Area: 2mm x 3mm (Approximately 3/32" x 1/8") Light Source: 2 LEDs Receptor: Silicon Photodiode Power Source: 2 AA alkaline batteries (1.5V) Repeatability: Within ±0.3 SPAD unit SPAD Value: Index of relative chlorophyll content; -9.9 to 199

# **CHLOROPHYLL & NDVI METERS**

# FIELDSCOUT

## CM 1000 Chlorophyll Meter

- "Point-and-shoot" technology to instantly measure red (700nm) and NIR (840m)
- Laser guides outline the edges of the measured sample area
- Calculates and displays a running average for multiple readings
- Connects to any GPS receiver that has a serial output option\*
- Internal data logger/RS-232 port (requires software); records 3,250 measurements (1,350 with GPS/DGPS)
- Configure and download meter with FieldScout software\*\*
- Includes hard carrying case and batteries

#### 2950 FieldScout CM 1000 Chlorophyll Meter 2950CV5 GPS/DGPS Cable

## CM 1000 NDVI Meter

- "Point-and-shoot" technology to instantly measure red (660 nm) and near infrared (840 nm) spectral bands
- Detects stress earlier than visual monitoring
- Computes Normalized Difference Vegetative Index (NDVI)
- Laser guides outline the edges of the measured sample area
- Calculates and displays a running average for multiple readings
- Connects to any GPS receiver that has a serial output option\*
- Equipped with internal data logger and RS-232 port
- Records 3,250 measurements (1,350 with GPS/DGPS)
- Configure and download meter with FieldScout software (free download from specmeters.com)\*\*
- Includes hard carrying case and batteries

2953 FieldScout CM 1000 NDVI Meter

2950CV5 GPS/DGPS Cable

## TCM 500 NDVI Turf Color Meter

- Measures reflected light from approximately a 3" (7.6 cm) diameter section of turfgrass
- Uses an internal light source to negate the effect of sunny vs. cloudy conditions
- Measures reflectance in the red (660 nm) and near infrared (850 nm) spectral bands
- Displays result as NDVI, percent reflectance, or as a user-adjustable grass index from 1 to 9
- Connects to any GPS receiver that has a serial output option\*
- Internal data logger and RS-232 port; records 3,250 measurements (1,350 with added GPS/DGPS)
- Configure and download meter with FieldScout software (free download from specmeters.com)\*\*
- Includes hard carrying case, batteries, and TCM 500 T-Handle (Item 2975H)

\*GPS interface requires two cables. The GPS/DGPS cable (Item 2950CV5) is available from Spectrum. A PC serial interface cablesupplied by the manufacturer of the GPS receiver is also required.

\*\*PC cable connects to a computer USB port. See our website for other cable connection options. Georeferenced data can be uploaded to SpecConnect for mapping.

#### 2975NDVI FieldScout TCM 500 NDVI Turf Color Meter 2950CV5 GPS/DGPS Cable

## **PRODUCT SPECIFICATIONS**

Measurement System: Reflectance of red (660nm) and NIR (850nm) light Measurement Area: Approx. 3.0" (7.6cm)

Measurement Units: Percent reflectance (0 to 99.9%) of Red and NIR

NDVI (0 to 1.000); Grass Index (1.00 to 9.00)

Turf Color Index:

NDVI:

N=10

Power Source: 1 9V alkaline battery (included); approx. 3,000 measurements Repeatability: ± 5% of measurement

# +1 815.436.4440

# WATER QUALITY METERS

# **Multi-Parameter U-50 Series Meters**

Simultaneously monitor, collect and store up to 11 water quality parameters with these high-performance meters. Measured parameters include pH, ORP, dissolved oxygen, salinity, TDS, seawater specific gravity, temperature, turbidity and water depth. The waterproof control unit is designed to be both rugged and easy to operate, making it a perfect match for fieldwork – ideal for sampling rivers, groundwater, wells, lakes, runoff/drainage and a myriad of other ecological and agricultural applications. Refer to the chart below to help decide which model best fits your needs.

#### **Control Unit Features:**

- Easy to read, backlit display
- Display up to 11 parameters simultaneously
- Auto-calibration feature for pH, dissolved oxygen, turbidity and depth provides hassle-free calibration
- One-hand operation
- Quick-connect connector (cable to control unit)
- Shock resistant cover

#### **Sensor Probe Unit Features:**

- Ultra-sensitive turbidity sensor
- Minimum dissolved oxygen sensor maintenance with screw-on type membrane cap
- Chemical resistant construction materials
- Field replaceable sensors

ltem 2195-2 Item 2195-10	U51-2 Meter with 2m Cable U51-10 Meter with 10m Cable
Item 2196-2	U52-2 Meter with 2m Cable
ltem 2196-10	U52-10 Meter with 10m Cable
Item 2196-30	U52-30 Meter with 30m Cable
ltem 2197-2	U52G-2 Meter with 2m Cable
Item 2197-10	U52G-10 Meter with 10m Cable
Item 2197-30	U52G-30 Meter with 30m Cable
ltem 2198-2	U53-2 Meter with 2m Cable
Item 2198-10	U53-10 Meter with 10m Cable

#### U-50 SERIES COMPARISON U-51 U-52 U52G U-53U 53G

pH	~	~	~	~	~
ORP (Oxidation Reduction Potential)	~	~	~	~	~
Dissolved Oxygen	<b>~</b>	~	~	<b>v</b>	~
Conductivity	~	~	~	~	~
Salinity	¥	~	~	<b>v</b>	~
TDS (Total Dissolved Solids)	~	~	~	~	~
Seawater Specific Gravity	<b>~</b>	~	~	<b>v</b>	<b>~</b>
Temperature	<b>~</b>	~	~	~	~
Turbidity (LED)	~	~			
Turbidity (Tungsten lamp)				~	~
Water Depth			~	~	~
GPS			~		~





Water quality monitor displays 11 parameters simultaneously

# FIELDSC

#### FieldScout Mobile App

Data at your fingertips! We've made it easier for you to send data from the field to your smartphone. **Basic Features** 

Free Mobile App download from Apple App Store or Android Google Play



#### Basic App Capabilities:

- Hands-free data collection
- Visualize in-field, real time readings on a smartphone or tablet
- Color coded to represent a scale of moisture, EC, surface temperature or turf firmness
- E-mail relevant information to communicate results to others

#### **Pro Features**

Collect data, evaluate trends, log and analyze multiple data points. Wireless data can be sent via Bluetooth to an IOS or Android device and saved to the Cloud. Pull together soil moisture and EC data from your TDR meter and firmness data from your TruFirm to fine-tune agronomic and cultural practices for specific greens or other surfaces.

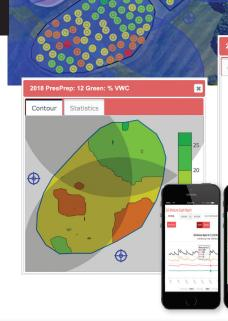
FieldScout Pro Mode requires purchase of 1-year SpecConnect FieldScout subscription.

#### Pro App Capabilities:

- Hands-free data collection
- Google Maps dynamic satellite image shows readings data overlaid on your property on mobile device and web portal
- Freeform Mode plots a point for each reading, and stores its data independently
- Automatic wireless upload to SpecConnect for further analysis from your personal web portal
- SpecConnect provides complete data overview at once, overlaid on a satellite map
- Color Gradient Mapping of data points within custom selected areas or groupings
- Map locations of sprinkler heads, pin locations and more

## FieldScout Mobile Compatible Items

- TDR 350 Soil Moisture Meter
- TDR 300 Soil Moisture Meter (with optional Bluetooth device)
- **TDR 150 Soil Moisture Meter** (with optional GPS/Bluetooth upgrade)
- TruFirm Turf Firmness Meter



2018 PresPrep: 12 Green: % VWC Contour Statistics

#### **Statistics**

Number of points:	67
Minimum value:	4.9
Maximum value:	21.3
Average value:	13.07
Standard deviation:	3.98
Distribution uniformity:	0.60
	17 minute

# **FieldScout Mobile**

Basic Pro **Basic Grid Map Change Number of Grid Zones** Customizable Google Map Image Saves the Average Measurement by Zone Email the Map/Results View Freeform Notes Freeform Mode Guided Mode (Auto-Advancing through Zones) SpecConnect Data Sharing Auto-Upload to SpecConnect Add User Note or Comment to Individual Reading or Zone Irrigation/Soil Moisture Audit

## FieldScout Mobile App - FREE TO DOWNLOAD

3035A	SpecConnect FieldScout Pro	1-3
303JA	Subscription (1-year)	Devices*
3035B	SpecConnect FieldScout Pro	4-7
30330	Subscription (1-year)	Devices*
3035C	SpecConnect FieldScout Pro	8+
303JC	Subscription (1-year)	Devices*

\* "Devices" refers to the number of FieldScout TDR or TruFirm Devices that can be connected to the app per subscription



# TDR 350 & 250 SOIL MOISTURE METERS

# IF YOU DON'T MEASURE IT. YOU CAN'T MANAGE IT EFFECTIVELY

# **TDR350**

Backed with proven time-domain measurement technology, the TDR 350 accurately measures soil moisture across a full range of soil conditions. An ergonomic design and built-in display provides quick and easy measurements for water management.

#### What Does it Measure?

Soil Moisture (Volumetric Water Content %), salts (electrical conductivity) and surface temperature, plus optional Infrared Temperature sensor

#### **Common Applications**

- Reliable portable meter for instant, accurate, actionable root zone moisture and soil EC readings average of rod length
- Irrigation scheduling, syringing practices and soil flushes
  - Track and trend data from day to day, month to month and season to season to optimize turf Health and Conditioning

#### Features & Benefits

- Backlit Display Easy to see on early mornings and bright sunny days
- Easy to Read Layout & Large Digits clearly view readings, settings and icons
- Integrated Bluetooth & GPS greater accuracy with onboard components
- Internal Data Logger records approximately 50,000 measurements with GPS coordinates
- Optional TDR 300 Mode

#### How Do You Access The Data?

- Manual download the data with a USB flash drive, no special software or cable required
- Hands free instantly view data on your smartphone or tablet via FieldScout Mobile App
  - Cloud SpecConnect FieldScout Pro subscription automatically uploads data to your personal web portal to view enhanced mapping and reporting features

# **FDR25**0

The TDR 250 offers the same proven time-domain measurement technology as the other TDR meters, but with 20% less investment. The TDR 250 is a simplified portable soil-moisture meter that captures measurements in the root zone.

#### What Does it Measure?

Soil Moisture (Volumetric Water Content %)



#### **Common Applications**

- Reliable portable meter for instant, accurate and actionable root zone moisture readings
- Irrigation scheduling, syringing practices and soil flushes
- Ideal for daily-fee/municipal golf courses, sports turf fields and row crop farmers

#### Features & Benefits

30

- Displays VWC% (with running average)
- Operates in TDR 300 mode or salinity corrected (TDR 350) mode
- · Soil measurements in less than a second
- Internal data logging up to 124,000 measurements
- USB port for a flash drive data download
- High-contrast display with backlight for easy viewing
- Interchangeable soil probes (varying options) sold separately

# **SMART**IRRIGATION: Maximize Irrigation Audits with TDR

PRODUCT COMPARISC FEATURES	TDR150	TDR250	TDR350
Measure Volumetric Water Content	<b>v</b>	<b>v</b>	<b>v</b>
Displays EC and Surface Temperature	~	NA	¥
Interchangeable Soil Probes	<b>v</b>	<b>v</b>	×
Backlit Display	•	~	~
T-Handle	NA	<b>~</b>	Telescoping
Infrared Temperature Sensor	Optional	NA	Optional
GPS/GNSS + Bluetooth	Optional	NA	
Carrying Case	~	Optional	~

Optional

FieldScout Mobile/SpecConnect Capability

Compatible

**Spec**Connect

# TDR 150 SOIL MOISTURE METER

ELDSCOUT

Delette

# **TDR150**

FIELDS

An affordable alternative to the TDR 350, the TDR 150 is a compact meter that allows you to obtain readings on-the-go. Ideal for measuring containers on benches, variable rod length options provide soil moisture measurements for your ideal root depth.

#### What Does it Measure?

Soil moisture, (Volumetric Water Content %), salts (electrical conductivity) and temperature (surface thermistor)

#### **Features & Benefits**

- Backlit Display Easy to see on early mornings and bright sunny days
- Easy to Read Layout & Large Digits clearly view readings, settings and icons
- Optional Bluetooth & GPS greater accuracy with on-board components
- Internal Data Logger Records approximately 50,000 measurements with GPS coordinates

#### **TDR Rods**

Multiple length options for varying root zones.

#### **TDR Spacer**

- For use in TDR 300 Mode
- Using 1.5" (3.9cm) rods, easily measure 0.5" and 1" depths
- Easily attach and detach from any FieldScout TDR meter

#### **Infrared Temperature Sensor**

- Predict turf wilt with higher accuracy
- Correct a moisture deficit earlier and reduce heat stress
- Quickly and accurately measure surface temperatures
- Use IR temperature real-time instantaneous readings
- Easy installation with our FieldScout TDR 350 and TDR 150

PRODUCT	SDECIEICA	
FRODUCI	JFLCIFICF	

SPECIFICATIONS FOR TDR350/150 SOIL MOISTURE METERS
VWC Range: 0% to Saturation, Resolution: 0.1%, Accuracy: ±3.0% VWC
EC Range: 0 to 5mS/cm, Resolution: 0.01mS/cm, Accuracy: ±0.1mS/cm
Temperature Range: -22°F to 140°F (-30°C to 60°C), Resolution: 0.1°, Accuracy: ±1.8°F (1°C)
IR Temperature Range: 32°F to 140°F (0°C to 60°C), Resolution: 0.2°F (0.1°C), Accuracy: ±0.2°F (0.1°C)
SPECIFICATIONS FOR TDR250 SOIL MOISTURE METER
VWC Range: 0% to Saturation, Resolution: 0.1%, Accuracy: ±3.0% VWC

#### How Do You Access The Data?

- Manual download the data with a USB flash drive, no special software or cable required
- With optional GPS and Bluetooth upgrade
- Hands free instantly view data on your smartphone or tablet via FieldScout Mobile App
- Cloud SpecConnect FieldScout Pro subscription automatically uploads data to your personal web portal to view enhanced mapping and reporting features

#### PRODUCTS

TDR Soil Moisture Meters

I DR Soll Wolst	ui e Wieters
6435	TDR350 Soil Moisture Meter with Carrying Case (Rods required, but sold separately)
6250	TDR250 Soil Moisture Meter (Rods required, but sold separately) (Carrying Case sold separately)
6445	TDR150 Soil Moisture Meter with Carrying Case (Rods required, but sold separately)
6430CASE	TDR 250/350 Carrying Case
TDR Rods	
6428FS4	Two 1.5" (3.8cm) Rods
6429FS4	Two 3" (7.6cm) Rods
6431FS4	Two 4.8" (12cm) Rods
6432FS4	Two 8" (20cm) Rods
6430PH	Pilot Hole Maker for TDR Meters (Includes Two 3" (7.5cm) Rods)
TDR Spacer	
6435SP	Rod Spacer
Infrared Temp	perature Sensor
6435TS	Infrared Temperature Sensor for TDR350
6445TS	Infrared Temperature Sensor for TDR150

# **IRRIGATION STATIONS**

# WatchDog Irrigation Stations with WaterScout and Watermark Sensors

- Affordably monitor, compare and evaluate soil moisture levels from two, three, or four user-defined soil depths.
- Includes WatchDog Station and WaterScout Sensors with 20' (6m) cables save money when purchased as a system
- Micro Stations also include the Protective Sliding Enclosure
- Watermark Stations include Watermark Soil Moisture Sensors with 11' (3.3m) cables

## Watermark Soil Moisture Sensor

Economical way to measure soil moisture tension

- Works with FieldScout Soil Sensor Reader and WatchDog Weather Stations
- Reads moisture tension from 0 (saturated) to 200 (dry) centibars

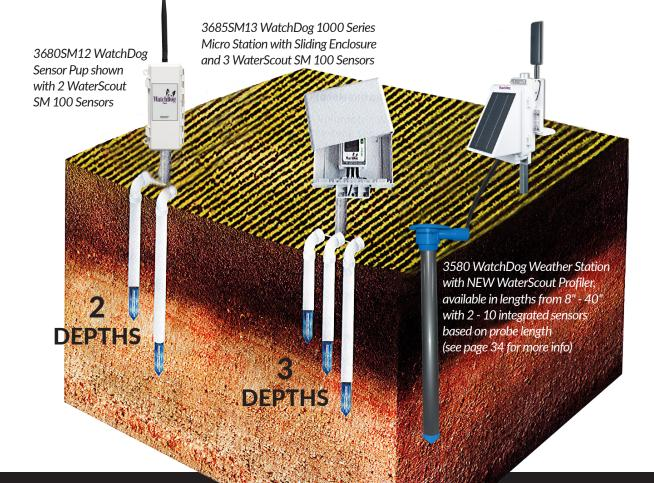
6450 Watermark Sensor (with 5' (1.5m) cable)

6450FSADPT Watermark Adapter for Soil Sensor Reader 6450WD Watermark Sensor for WatchDog Stations & Pups (with 11' (3.3m) cable) 6450WD20 Watermark Sensor for WatchDog Stations & Pups (with 25' (7.6m) cable) 6450AH Watermark Adapter for WatchDog Stations & Pups

- Add soil moisture sensors to your WatchDog Pup network and see your data on SpecConnect.net
- Add a WaterScout SMEC 300 Soil Moisture/EC/Temp Sensor (*Item 6470-20*) and monitor soil temperature and EC levels
- Requires SpecConnect, SpecWare Basic or Pro software

#### PRODUCTS

Model	2 WaterScout SM100 Soil Moisture Sensors	3 WaterScout SM100 Soil Moisture Sensors	4 WaterScout SM100 Soil Moisture Sensors	3 Watermark Soil Moisture Sensors	4 <b>Watermark</b> Soil Moisture Sensors
Model 1200 Micro Station	3680SM12	NA	NA	NA	NA
Model 1400 Micro Station	3685SM12	3685SM13	3685SM14	3685WM13	3685WM14
Sensor Pup Irrigation Station	3900SM12	3900SM13	3900SM14	NA	NA



# SOIL MOISTURE SENSORS

WATERSC



## SM100 SOIL MOISTURE SENSOR

Place at multiple depths to help determine both when and how much to water.

- Measures Volumetric Water Content (VWC%) of soil
- Capacitance-type sensor responds immediately to changes in soil moisture content for better irrigation decisions
  - Calibrated for mineral soils or soil-less media
  - Install permanently or use to take spot measurements
  - Can be read with the FieldScout Soil Sensor Reader,
  - WatchDog 3000, 2000, 1000 Series Stations and Pups

#### 6460 WaterScout SM 100 Sensor - 6' (1.8m) 6460-20 WaterScout SM 100 Sensor - 20' (6m)

#### **PRODUCT SPECIFICATIONS**

	WaterScout SM100	WaterScout SMEC300
Accuracy	3% VWC @ EC<8mS/cm	VWC: 3%, EC: ±2% Temp: ±1°F (0.6°C)
Range	ge 0% VWC to saturation VWC: 0% VWC to satu EC: 0 to 10mS/cm	
Temperature	NA	33°F - 175°F (0.5°C - 80°C)
Resolution	0.1% VWC	VWC: 0.1%, EC: 0.01mS/cm Temp: 0.1°F (0.1°C)
Cable Length	6' (1.8m) and 20' (6m) standard Extendable up to 50 (15m)	6' (1.8m) and 20' (6m) standard Extendable up to 50 (15m)
Power Requirements	3V to 5V @ 6mA to 10mA	3V @ 6mA to 10mA
Output	Analog voltage 0.5V - 1.5V for a 3V excitation (ratiometric for other excitation voltages)	Analog Voltage Time Division Multiplexed
Sensing Area	2.4" x 0.8" (2.4cm x 2cm)	2.25" x 0.75" (5.7cm x 2cm)

# WATERSCOUT Spectrum®

### SMEC300 SOIL MOISTURE/EC/ **TEMPERATURE SENSOR**

Identify situations where soil salinity is an issue or where certain moisture and temperature conditions facilitate soil-borne diseases

- Capacitance-type soil moisture sensor
- Carbon ink electrodes provide large measuring surface for electrical conductivity (EC)
- Can be read with the FieldScout Soil Sensor Reader, WatchDog 3000, 2000, 1000 Series Stations, and Pups
- Recommended placement of sensors is 10 feet separation to prevent EC interference when in the same medium
- WaterScout Calibration Device required unless using Soil Sensor Reader

6470-6 WaterScout SMEC 300 Sensor - 6' (1.8m) 6470-20 WaterScout SMEC 300 Sensor - 20' (6m) 6470CAL3V WaterScout Calibration Device 2251 Conductivity Standard, 1.41mS/cm, 250mL

#### Soil Sensor Reader Spot-check WaterScout SM100 and SMEC300 sensors in the field

- Reads Watermark sensors (requires separate adapter)
- Includes soft-sided case
- (also available separately)



#### 6466 FieldScout Soil Sensor Reader

6450FSADPT Watermark Adapter for Soil Sensor Reader

# SOIL MOISTURE PROFILER

Profiler COMING SOON! WATERS

The WaterScout Profiler will be released in the first half of 2023 Please check our website for updates or email marketing@specmeters.com to be added to our pre-launch communication if you have an immediate interest in this product.

Imagine one probe with ALL the sensors you need already integrated!

Our Profiler will offer a variety of probe length and each length includes a designated number of sensors. Each sensor measures both temperature and soil moisture. No need to purchase any additional sensors if those are the only measurements you are intersted in capturing. The Profiler connects directly to one of our NEW 3500 Model Weather Stations, so all your information is available through the WatchDog App or can be viewed via SpecConnect.

## **PRODUCTS**

Probe	Number	Item		SENSOR DEPTH LOCATION PER MODEL								
Length	Sesnsors		4" (100mm)	8" (200mm)	12" (300mm)	16" (400mm)	20" (500mm)	24" (600mm)	28" (700mm)	32" (800m)	36" (900mm)	40" (1000mm)
8" (200mm)	2	6022	х	х								
12" (300mm)	3	6033	х	×	x							
16" (400mm)	4	6044	х	х	х	х						
24" (600mm)	6	6066	х	x	x	x	×	x				
32" (800mm)	4	6048		x		x		x		x		
32" (800mm)	6	6068	х	х	х	х		х		х		
40" (1000mm)	6	6061	х	х		х		х		х		х
40" (1000mm)	10	6011	x	x	x	x	х	х	x	х	x	x

Price includes SDI-12 to RS-232 Converter

# ECONOMY SOIL MOISTURE TESTER

Analog soil moisture meter measures any type of soil with just one calibration.

- Resistance-type sensor located at the tip of the shaft
- Provides instant results ranging from 0 (dry) to 10 (saturated)
- 3-month warranty

6400 9" (22cm) Soil Moisture Tester 6405 24" (60cm) Soil Moisture Tester



## **IRROMETER TENSIOMETERS**

Schedule irrigation based on how hard plant roots are working to draw water from the soil

- "SR" models (Items 6419 through 6423) are for general use with field or tree crops
- Low Tension (LT) models are for coarse soils or soil-less media (see www.specmeters.com)
- Portable models for specialized applications (see www.specmeters.com)
- Pressure gauge has a quarter inch pipe thread
- Service kit required (Item 6425)

6425 Service Kit - Required 6419 SR Model 6" (15cm) Depth 6420 SR Model 12" (30cm) Depth 6421 SR Model 18" (45cm) Depth 6422 SR Model 24" (60cm) Depth 6423 SR Model 36" (90cm) Depth 9917 Replacement Tip for SR Models



# PATENTED DIRECT SOIL EC METER

# **DIRECT SOIL EC METER**

#### Instant and accurate direct EC and temperature measurements


- Professional-grade meter Patented
- No need to prepare samples simply sample through the profile
- Patented paired sensor tip provides maximum soil-sensor contact and higher accuracy
- Sample directly in plug trays, pots, containers, solutions, or ground soils
- 0 to 19.9mS/cm (Accuracy ±1%, Resolution 0.01mS/cm)
- Automatic temperature compensation, long lasting and waterproof
- Includes battery and EC calibration standard



FieldScout Direct Soil EC Meter with 24" (60cm) T-Handle

## PRODUCTS

DIRECT SOIL EC METER WITH 8" PROBE OPTION					
2266FS	FieldScout Direct Soil EC Meter with 8" Probe (Includes carrying case and 2.76 Standard)				
2266PROBE	FieldScout EC 8" Replacement Probe				
2251	Conductivity Standard, 1.41mS/cm, 250mL				
DIRECT SOIL EC METER WITH 24" PROBE OPTION					
2266FSTP	FieldScout Direct Soil EC Meter with 24" T-Handle Probe and Replaceable Tip (Includes carrying case and 2.76 Standard)				
2266FST24P	FieldScout T-Handle EC 24" Probe with Replaceable Tip				
2266 2251	Replaceable Tip for T-Handle EC Probe Conductivity Standard, 1.41mS/cm, 250mL				



# **TRUFIRM SURFACE FIRMNESS METER**



The FieldScout TruFirm offers a quick, easy and affordable method to measure the firmness of turf, bunker sands and other playing surfaces. Data acquired from the device allows turf management professionals to measure the relationship between the compaction of the soil and the moisture level to quantify safety and performance of playing conditions.

#### What Does it Measure?

Surface Firmness/Hardness (depth of impact in inches)

#### **Common Applications**

- All-in-one portable meter for evaluating impacts of cultural practices, play and environmental conditions on putting greens and other athletic surfaces
- Golf course greens, approaches, bunker sands and fairway landing areas for achievement of optimal surface performance and consistency
- Natural and artificial turf playing surfaces, infield dirt, turf and clay tennis courts, cricket pitches, bowling greens, racing tracks, etc.
- Track and trend data over time to better understand effects of turf inputs and optimize conditioning, playability and safety

#### **Features & Benefits**

- Built-in Display immediate digital results on a conveniently located screen
- Easy to Use simply raise and drop the hammer in one motion
- Objective Values analyze and compare impact of environment and maintenance inputs on play
- Versatile Tool perfect for golf courses and sports fields at schools, parks, etc.
- Self-Contained one complete unit, no small pieces to keep track of or lose
- Very Affordable designed to make measurement possible for every facility
- Bluetooth wireless data collection with the FieldScout Mobile App and add satellite mapping with automatic cloud upload with SpecConnect FieldScout Pro

#### How Do You Access The Data?

- Hands free instantly view data on your smartphone or tablet via FieldScout Mobile App
- Cloud SpecConnect FieldScout Pro subscription automatically uploads data to your personal web portal to view enhanced mapping and reporting features

#### 6490S - FieldScout TruFirm Turf Firmness Meter



#### PRODUCT SPECIFICATIONS

Range	0.1" to 1.5" (2.54mm to 38.1mm)				
Resolution	0.01" at 1" to 1.5" (0.25mm at 25.3mm to 38.1mm)				
Diameter of Hammer	1.68" (4.45cm)				
Height	27" (69cm)				
Weight	4.3lb (1.95kg)				
Measurment Units	Depth of Travel (inches)				
Power	2AA Batteries (included)				

# SOIL COMPACTION METERS

# FieldScout SC900

# Help make decisions regarding areas of the field that require tillage, changes to crop rotation and planting of cover crops

- Includes 1/2" and 3/4" in cone tip
- Takes compaction readings every inch from 0" to 18" (45cm)
- Exclusive ultrasonic depth sensor captures readings in 1" (2.5cm) increments
- Penetration resistance measured by internal load cell
- Compaction data is displayed in PSI or kPa (1psi = 6.9kPa)
- Connects to any GPS receiver that has a serial output option\*
- Equipped with internal data logger and RS-232 port
- Configure and download meter with FieldScout software (included)\*\*
- Upload your data to SpecConnect for maps of compaction by depth, or depth to hard pan layer
- Includes USB cable, carrying case and depth target

\*GPS interface requires two cables: GPS/DGPS cable (item 2950CV5), available from Spectrum and the PC serial interface cable supplied by the manufacturer of the GPS receiver

\*\*PC cable connects to a computer USB port, see our website for other cable connection options

#### PRODUCT SPECIFICATIONS

Measurement Units	Cone Index (PSI or kPa)	outstandir
Resolution	1" (2.5cm), 5PSI (35kPa)	
Accuracy	±0.5" (1.25cm) Depth, ±15PSI (103kPa) Pressure	
Range	0 to 18" (0 to 45 m), 0 to 1,000PSI (0 to 7,000kPa)	
Battery/Life	4 AAA alkaline batteries; approximately 12-month life	
Data Logger Capacity	772 profiles without GPS, 579 profiles with GPS	



# Soil Compaction Tester

# Economical way to measure soil compaction with analog read out

- Large and small tip included with convenient storage in tester housing
- 24 in stainless steel rod with adjustable shock collar to prevent damage to the gauge during transport or storage
- Easy to read, color-coded, stainless steel dial that is liquid filled to reduce shock
- Durable molded housing with rubber grip handles
- Penetration Depth: Up to 24" (60cm) in 3" (7.6cm) increments

#### PRODUCTS

SC900 SOIL CC	MPACTION METER & ACCESSORIES		
6110FS	FieldScout SC900 Soil Compaction Meter		
2950CV5	GPS/DGPS Cable		
7250 GPS Unit Mounting Bracket			
6110FST	Replacement Depth Target		
6106	1.5" (3.8cm) Replacement Tip (Fine Soils)		
6107	3/4" (7.6cm) Replacement Tip (Coarse Soils)		
SOIL COMPAC	TION TESTER		
6120	Soil Compaction Tester		
6121	1.5" (3.8cm) Replacement Tip (Fine Soils)		
6122	3/4" (7.6cm) Replacement Tip (Coarse Soils)		

# LAQUA NUTRIENT METERS

# LAQUAtwin



#### **Calibration Button On/Off Button Test Complete Indicator** Lights up when measurement is complete **Measurement Button** Press when ready to measure Backlit Display JAtwin Meter and sensor Waterproof as complete unit (IP67 rated) Sensor is replaceable Sensor Sensor guard protects sensor; integrated slide cap opens for scooping water samples. Open the whole sensor guard when placing water or samples directly onto the sensor Flat Sensor Contains the measuring electrode and temperature sensor, it is the heart of the LAQUA Twin meter ъ family. Enables 6 different methods of sample measurement

### PUT THE POWER OF A LABORATORY RIGHT IN YOUR HANDS

- Professional grade meters
- · Measure samples in nutrient solutions, water, soils, and tissue sap
- Waterproof pocket-sized meter with digital calibration
- Sensors store dry and are field replaceable
- Accuracy correlates well with laboratory analysis
- Unique flat sensor allows you to conveniently and accurately measure samples as small as 0.3mL
- Automatic temperature compensation, waterproof, auto power-off
- Includes two CR2032 batteries, case and calibration standards

рH



Conductivity (EC)

Potassium





Nitrate



Calcium

	•							
Measurement Principle:	Glass Electrode Method	2 AC Bipolar	Ion Electrode Method	Ion Electrode Method	Ion Electrode Method	Ion Electrode Method		
Sample Volume Required:	0.1 mL to 2.0 mL	0.12 mL to 2.0 mL	0.3 mL to 2.0 mL	0.3 mL to 2.0 mL	0.3 mL to 2.0 mL	0.3 mL to 2.0mL		
Measurement Range:	0 to 14 pH	0 to 199.9 mS/cm	2 to 9900 ppm	4 to 9900 ppm	6 to 9900 ppm	4 to 9900 ppm		
Calibration:	pH 4 and pH 7	1.41 mS/cm	150 ppm and 2000 ppm*	150 ppm and 2000 ppm $\!$	34 ppm and 450 ppm*	150 ppm and 2000 ppm*		
Reproducibility:	± 0.1 pH	± 2%	± 10% or ± 10 ppm	± 10% or ± 10 ppm	± 10% or ± 10 ppm	± 20% or ± 20 ppm		
Display:	4-digit digital LCD display with Backlight (New)							
Power:	CR2032 coin batteries (x2)							
Battery Life:	400 hours continuous operation with Backlight Off (New)							
Operating Range:	40°F (5°C) to 105°F (40°C), 85% relative humidity							
Dimensions: 164mm x 29mm x 20mm				nm x 20mm				

Sodium

\* High and low calibration points can be changed (customer must provide custom solutions)

# LAQUA NUTRIENT METERS

#### LAQUA Twin pH Meter

- 2103ALPLAQUA Twin pH Meter<br/>(Includes Case, Batteries, and pH 4 and 7 Standards)2110Refill Solutions pH4 and 7, 60mL Each2143LLAQUA Twin pH Replacement Sensor2135LSampling Sheets, 100 PiecesLAQUA Twin EC Meter
- LAQUA Twin EC Meter (Includes Case, Batteries and pH 4 and 7 Standards)
   Conductivity Standard, 1.41mS/cm, (6) 14mL Bottles
- 2242L Replacement Sensor

#### LAQUA Twin Sodium Na<sup>+</sup>

2500GL	LAQUA Twin Sodium (Na <sup>*</sup> ) Meter (Includes Case, Batteries and Calibration Standards)
2540L	Replacement Sodium Sensor
2514L	150ppm Na $^{+}$ Standard, (6) 14mL Bottles
2518L	2000ppm Na <sup>+</sup> Standard, (6) 14mL Bottles
2535	Na <sup>+</sup> Soil Test Kit, 30 Samples (Includes Solutions, Filter Paper, Cups and Soil Scoop)
2135L	Sampling Sheets, 100 Pieces

#### LAQUA Twin Potassium K<sup>+</sup>

2400GL	LAQUA Twin Potassium ( $K^+$ ) Meter (Includes Case, Batteries and Calibration Standards)	
2440L	Replacement Potassium Sensor	
2414L	150ppm K <sup>+</sup> DI Standard, (6) 14mL Bottles	
2418L	2000ppm K <sup>+</sup> DI Standard, (6) 14mL Bottles	
2434	K <sup>+</sup> Soil Test Kit, 30 Samples (Includes Solutions, Filter Paper, Cups and Soil Scoop)	
2135L	Sampling Sheets, 100 Pieces	
LAOLIA Twin Nitrato NO."		

LAQUA IWIII	initiate nos	
2305GL	LAQUA Twin Nitrate (NO <sub>3</sub> <sup>-</sup> ) Meter (Includes Case, Batteries and Calibration Standards)	
2435L	Replacement Nitrate Sensor	
2311	450ppm NO <sub>3</sub> <sup>-</sup> N Standard, (6) 14mL Bottles	
2312	34 ppm NO <sub>3</sub> <sup>-</sup> -N Standard, (6) 14mL Bottles	
2330	NO3 <sup>°</sup> Soil Test Kit, 30 Samples (Includes Solutions, Filter Paper, Cups and Soil Scoop)	
2135L	Sampling Sheets, 100 Pieces	
LAQUA Twin Calcium Ca <sup>2+</sup>		

2450L	LAQUA Twin Calcium (Ca <sup>2+</sup> ) Meter (Includes Case, Batteries and Calibration Standards)
2455L	Replacement Calcium Sensor
2460L	150ppm Ca <sup>2+</sup> DI Standard, (6) 14mL Bottles
2461L	2000ppm Ca <sup>2+</sup> DI Standard, (6) 14mL Bottles
2135L	Sampling Sheets, 100 Pieces







#### **DISTRIBUTED BY:**



3600 Thayer Court Aurora, Illinois 60504 USA

Toll Free: +1.800.248.8873 Phone: +1.815.436.4440 Fax: +1.815.436.4460

info@specmeters.com www.specmeters.com

# **AVOID DRIFT COMPLAINTS!**

# MEASURE AND RECORD WIND SPEED AND DIRECTION when spraying pesticides

Spectrum® Technologies, Inc. "To Measure Is To Know"

Spectrum, WatchDog, FieldScout, WaterScout and LightScout are registered trademarks of Spectrum Technologies, Inc. TruFirm is a registered trademark of the United States Golf Association

More Info More 23 Page 23

Form 120 (23-104)